

Tulsa Community College Regular Meeting of the Board of Regents

MINUTES

The regular meeting of the Board of Regents of Tulsa Community College was held on January 18, 2024 at 2:30 p.m. at Southeast Campus.

Board Members Present: James Beavers, Samuel Combs, Paul Cornell, Wesley

Mitchell, and Pete Regan

Board Members Absent: Jennifer Jezek

Others Present: President Goodson

Executive Assistant for the Board

College Administrators College Legal Counsel

Faculty and Staff

CALL TO ORDER

Chair Beavers called the meeting to order at 2:30 p.m.

President Goodson confirmed compliance with the Open Meetings Act.

ROLL CALL

The assistant called the roll and the meeting proceeded with a quorum.

APPROVAL OF THE MINUTES

A **motion** was made by Regent Combs and seconded by Regent Mitchell to approve the minutes for the regular meeting of the Tulsa Community College Board of Regents held on Thursday, November 16, 2023, as presented. The Chair called for a vote. **Motion carried by voice vote**.

CARRYOVER ITEMS

There were no carryover items.

ACADEMIC AFFAIRS AND STUDENT SUCCESS & EQUITY COMMITTEE REPORT

Presented by Regent Mitchell and Dr. Angela Sivadon, Sr. Vice President and Chief Academic Officer

1. Recommendation for Approval of Changes in Academic Programs

The Committee recommended approval of the following curriculum changes:

- Aircraft Dispatch Certificate Suspend Program
- Engineering, Electrical Engineering Option, AS Delete Program
- Engineering, Engineering Option, AS Modify Program

A **motion** was made by the Academic Affairs and Student Success & Equity Committee to approve curriculum changes. No second was needed. The Chair called for a vote. **Motion carried by voice vote.**

2. Recommendation for Approval of Changes in Current Academic Services Fees and the Addition of New Fees

Tulsa Community College is authorized by House Bill No. 1748 to establish or increase academic services fees at our institution with the approval of the College governing board and to recommend to the Oklahoma State Regents for Higher Education such fees as long as the fees do not exceed the actual cost of the academic services provided by the institution.

The Academic Affairs and Student Success and Equity Committee recommended changes as follow:

- Professional Pilot: Single Engine Aircraft, Flight and Instruction Dual
 - Removal of Course Fee
 - o Courses: AVST 2181. AVST 2182
- Professional Pilot: Single Engine Aircraft, Flight and Instruction Solo
 - Removal of Course Fee
 - o Courses: AVST 2181. AVST 2182
- Professional Pilot: Multi Engine Aircraft, Flight and Instruction Dual
 - Removal of Course Fee
 - o Courses: AVST 2181. AVST 2182
- Professional Pilot: Single Engine Aircraft, Flight and Instruction Dual
 - Application of Existing Course Fee
 - o Courses: AVST 2363
- Professional Pilot: Single Engine Aircraft, Flight and Instruction Solo
 - Application of Existing Course Fee
 - o Courses: AVST 2363

- Professional Pilot: Multi Engine Aircraft, Flight and Instruction Dual
 - Application of Existing Course Fee
 - o Courses: AVST 2363, AVST 2553
- Recording Student Technology
 - o New Course Fee
 - o Courses: MUSC 1053, MUSC 2223
- NURS Traditional Assess Fee-Kaplan
 - o Increase in Course Fee
 - o Courses: NURS 1114, NURS 2213
- NURC Nurs Career Mobility Assess Fee (NURC)-Kaplan
 - o Increase in Course Fee
 - Courses: NURS 1213, NURS 2352
- Professional Pilot Single Aircraft, Flight Instruction, Dual for 172RG only
 - Decrease in Course Fee
 - Courses: AVST 2023, AVST 2156, AVST 2353, AVST 2363, AVST 2132, AVST 2182
- Nursing Lab
 - Application of Existing Course Fee
 - o Courses: NURS 2232
- Student Membership IN AOTA
 - o New Course Fee
 - o Courses: OCTA 2263
- OT Knowledge Exam
 - New Course Fee
 - o Courses: OCTA 2263
- Examsoft PTA Testing
 - Removal of Course Fee
 - o Courses: PHTA 1303, PHTA 1383, PHTA 2543, PHTA 2113
- Rad Tech Boot Camp
 - Increase in Course Fee
 - o Courses: RADT 1313
- Background Check
 - Removal of Course Fee
 - o Courses: RADT 1324
- Immunization
 - o Removal of Course Fee
 - o Courses: RADT 1324
- Drug Testing
 - o Removal of Course Fee
 - o Courses: RADT 1324
- Kettering Registry Review
 - Increase in Course Fee
 - o Courses: RADT 2323

- Respiratory Clinical Tracker
 - Increase in Course Fee
 - o Courses: RESP 1414
- RESP Clinical SE
 - o Removal of Course Fee
 - o Courses: RESP 2102
- RESP Clinical SE
 - Application of Existing Course Fee
 - o Courses: RESP 2512
- Surgical Technology Lab
 - Application of Existing Course Fee
 - o Courses: SRGT 1123
- Malpractice Insurance
 - Removal of Course Fee
 - o Courses: NURS 2442
- Malpractice Insurance
 - Application of Existing Course Fee
 - o Courses: NURS 2462
- Nursing Clinical Tracker (NURT)
 - o Removal of Course Fee
 - o Courses: NURS 2442
- Nursing Clinical Tracker (NURT)
 - Application of Existing Course Fee
 - o Courses: NURS 2462
- NBSTSA Secure Practice Exam
 - New Course Fee
 - o Courses: SRGT 2442
- AST Cert Membership Guide
 - o Application of Existing Course Fee
 - o Courses: SRGT 2521
- Surgical Technology Lab
 - Removal of Course Fee
 - o Courses: SRGT 2435
- Engineering Course Lab
 - Removal of Course Fee
 - o Courses: ENGT 1313
- Engineering Lab Tech
 - Removal of Course Fee
 - o Courses: ENGT 1313
- Science Lab
 - Application of Existing Course Fee
 - o Courses: BIOL 1414, BIOL 1424

A **motion** was made by the Academic Affairs and Student Success & Equity Committee to approve changes in academic services fees. No second was needed. The Chair called for a vote. **Motion carried by voice vote.**

3. Overview of Committee Meeting Topics

- Promotion in Rank Update
 - Faculty can be eligible for promotions based on experience at previous institutions.
- TRIO SSS Program Update
 - The program provides support services, such as advising, tutoring, and scholarships, to first generation students, students with disabilities, and lowincome students.
 - The 2021-2022 annual performance report revealed that TCC TRIO students exceed expectations in good academic standing, fall to fall persistence, graduation, and graduation & transfer.

Regent Cornell arrived at this point in the meeting.

4. Student Success Update

Introduction by Dr. Eunice Tarver, Vice President of Student Success and Equity, and presented by student quest, Laneisha McFadden

Dr. Tarver introduced student guest, Laneisha McFadden, who spoke about her personal experience with the TRIO Student Support Services program. TRIO support helped Ms. McFadden during a very difficult time in her life. Ms. McFadden was selected for the Oklahoma TRIO Hall of Fame and received a \$500 scholarship.

PERSONNEL REPORT

Presented by President Goodson

1. Introduction of New Staff

There were no introductions.

2. Consent Agenda

The personnel consent agenda was submitted for approval.

- Appointments of full-time faculty and full-time professional staff at a pay grade 18 and above made since the last meeting of the Board of Regents of Tulsa Community College.
- Retirements of full-time faculty and full-time professional staff submitted since the last meeting of the Board of Regents of Tulsa Community College.
- Separations including resignations, terminations, deaths, and transition to disability status of full-time faculty and professional employees submitted since the last meeting of the Board of Regents of Tulsa Community College.
- Recommendation for full-time faculty reclassification.
- Faculty recommended for promotion to Associate Professor

A motion was made by Regent Cornell and seconded by Regent Lawhorn to approve the personnel consent agenda. The Chair called for a vote. **Motion carried unanimously by voice vote.**

(Attachment: Consent Agenda)

FACILITIES & SAFETY COMMITTEE REPORT

Presented by Regent Mitchell and Michael Siftar, Associate Vice President of Administration and Chief Technology Officer

1. Major Projects and Dashboard Update

- The Northeast Campus Academic Building Entryway project is complete and now open to all students, faculty, and staff.
- The Southeast Campus Cyber Lab is complete along with all enterprise IT equipment installed. We expect this Lab to go live in February following Faculty training and classroom PC installation.
- Construction of new offices for Admissions and Institutional Research will start this month, and both are expected to complete by the end of the Spring semester.
- The Northeast Campus chemistry lab remodel is going to bid later this month and is expected to start construction in late February.
- Contracts have been tentatively agreed to for Construction Management of the Metro and West Campus Nursing and Health Sciences expansion and remodels with work scheduled to commence later this Spring.
- Deferred Maintenance:

- o Chillers for Southeast expected to be installed during spring break.
- o Breezeway HVAC replacement is currently in progress.

Safety:

- Access control project was completed. Allows lockdown and lockout at every campus.
- Camera rollout was completed. All could be helpful in monitoring activity across campuses.
- Building alert communications wrapping up soon. Includes audible horns, visible strobes, and LED signs on exterior doors integrated into the fire panel and alert system.

• Campus Growth:

 The College utilizes construction management instead of a hard bid general contractor due to the expertise that is provided, such as project management, the bidding process, and existing relationships with contractors in a variety of trades.

(Handout: Major Projects Dashboard)

COMMUNITY RELATIONS COMMITTEE REPORT

Presented by Regent Regan

1. Overview of Committee Meeting Topics

Regent Lawhorn apprised the board of meeting topics discussed at the September committee meeting.

• Federal Updates

- o In December, the House education leaders announced the creation of BWPA. The bill combines, and in many cases modifies, elements of three workforce Pell bills that had been previously introduced in the House. BWPA would make students eligible to receive workforce Pell grants in certain programs between 150 and 599 clock hours in length that are offered over at least eight weeks.
- The new FAFSA planned to be live by December 31, but colleges would not receive processed Institutional Student Information Records (ISIRs) the information used to assemble aid packages from the department until the end of January. For students who fill out the FAFSA as soon as it goes live, this will mean at least a month-long delay before they receive aid offers from colleges.

AACC Pushing for inclusion of bipartisan Tax-Free Pell Grant (S.2920 HR 3000). Legislation would end the taxation of the non-tuition and fees portion of Pell Grants. Eliminates American Opportunity Tax credit language offsetting eligible expenses by Pell Grant amount, which currently keeps many Pell recipients from receiving a \$2,500 annually.

• State Updates

- OSRHE budget presentation includes one-time Funding for a revolving capital fund for deferred maintenance, ADA compliance, campus security, and cyber security.
- TCC is hosting the Northeast Oklahoma Legislative Tour on January 19 with Chancellor Garrett. Legislators will have the opportunity to comment on OSRHE legislative priorities.
- Higher Ed Day at the Capitol is on February 8. Several elected officials are planning to meet with TCC.

2. Marketing and Communications Update

Introduction by Kari Shults, Vice President of Advancement Presented by Laurie Tilley, Director of Marketing and Communications

Ms. Tilley presented the Board with an overview of marketing goals and activities.

- Marketing and Communications comprises ten employees working for the entire college on topics such as strategy, media relations, event planning, web management, internal communications, project management plus creative concepting, copywriting and art direction/production. Also, partnerships with media buying firms for traditional advertising and digital advertising.
- Marketing is data and research driven. In 2023, research included a comprehensive brand study, parental focus groups, and recruitment spot testing for a new campaign that is expected to launch in the spring for Fall Semester recruitment.
- TCC's Brand Index has steadily increased annually. Brand perception was measured by four groups: the general public, current students, prospective students, and alumni.
- Data shows that a majority of current students rate their TCC experience positively.
- High school students' interest in attending TCC has steadily increased annually.

- Concern about the cost of attending college is high and remains a very important barrier to obtaining a degree.
- Data shows that seven out of ten people in the general public have had an encounter with TCC.
- Marketing and Communications has a marketing plan for every audience: current students, prospective students, adult learnings, parents, external stakeholders, and internal stakeholders.
- Digital ads and traditional tv and radio are routinely in both Spanish and English with other languages under consideration.
- TCC's largest audience is Gen Z. TCC uses Twitch, targeted postcards, wrapped vehicles, BLU chat bot, social media to reach potential students, as well as being an official sponsor of Tulsa Public Schools high school graduation.

FINANCE, RISK AND AUDIT COMMITTEE REPORT

Presented by Regent Cornell and Mark McMullen, Vice President of Business Affairs and Chief Financial Officer

1. Purchase Item Agreements over \$50,000

1.1 Construction

Ratification was requested to enter an agreement with <u>Key Construction</u>, <u>LLC</u> (<u>Tulsa</u>, <u>OK</u>) in the amount of \$4,229,656 to provide construction management services at the Metro and West Campuses. Subcontractors for the project will be selected by competitive bid. An additional \$247,500 to GH2 Architects for architectural and engineering services was approved at the October 2023 Board meeting. Furniture estimates for the project have yet to be obtained. The project will be funded with a combination of grant and ARPA funds.

1.2 Construction

Ratification is requested to enter agreements with the following vendors for construction related products and services at the Metro Campus:

Expense Category	Vendor	Estimate
Design & Engineering	GH2 Architects (Tulsa, OK)	\$15,000
Construction Management	Key Construction (Tulsa, OK)	\$755,000
Furniture	L&M Office Furniture (Tulsa, OK	\$83,000
	Total	\$853,000

Subcontractors will be selected by competitive bid. The project will be funded with E & G funds.

A **motion** was made by the Finance, Risk & Audit Committee to approve the agreement for construction agreements. No second was needed. The Chair called for a vote. **Motion carried unanimously by voice vote.**

2. Monthly Financial Report

Mark McMullen, Vice President of Business Affairs and CFO, gave the Board an overview of the December 2023 financial dashboards.

- Revenues are about \$2M below where we thought we would be related to timing with restricted revenues (grants, ARPA).
- Expenses are about \$1.4M ahead of schedule related to earlier payment of insurance premiums, as well as timing differences related to waivers and Tulsa Achieves scholarships, which is not capped.
- HEERF projects in progress and expenditures pending.
- Cash is very strong.
- Investments are maximizing returns.
- 2.1 The Finance, Risk and Audit Committee recommended approval of the monthly financials for November 2023.

A motion was made by the Finance, Risk & Audit Committee to approve the monthly financials. No second was needed. The Chair called for a vote. Motion carried unanimously by voice vote.

2.2 The Finance, Risk and Audit Committee recommended approval of the monthly financials for December 2023.

A **motion** was made by the Finance, Risk & Audit Committee to approve the monthly financials. No second was needed. The Chair called for a vote. **Motion carried unanimously by voice vote.**

(Attachment: Financials for November and December 2023) (Handout: Financial Dashboard for December 2023)

NEW BUSINESS

[Pursuant to Title 25 Oklahoma Statutes, Section 311(A)(9), "...any matter not known about or which could not have been reasonably foreseen prior to the time of posting." 24 hours prior to meeting]

There was none.

PERSONS WHO DESIRE TO COME BEFORE THE BOARD

Any person who desires to come before the Board shall notify the Tulsa Community College President's Office or designee in writing or electronically at least twenty-four (24) hours before the meeting begins. The notification must explain the nature and subject matter of their remarks and the corresponding agenda item. All persons shall be limited to a presentation of not more than two minutes.

There were none.

PRESIDENT'S REPORT

Presented by President Goodson and Kelsey Kane, Media Relations Manager

1. Overview of President's Highlights

Ms. Kane highlighted the following taken from the President's Highlights.

- OSRHE Chancellor Urges Early College Programs
- TCC & OU Polytechnic Institute Complete Transfer Map for Cybersecurity

3. Comments on Previous Agenda Items

President Goodson mentioned several noteworthy topics in the highlights.

- TCC Receives \$3.7 million Federal Grant
 - Dr. Angela Sivadon, Barbara Waxman, Kristin Krug, and Paula Settoon worked together on this grant.
 - TCC is one of only 20 schools, colleges and universities, nationwide to receive the grant.
 - o It is the largest competitive federal grant in the history of the college.
 - The grant requires research and development, and publication of research, to improve completion rates for underserved students.
- Students Celebrate Academic Achievement at Fall 2023 Commencement
 - Researching locations for May commencement.
- TCC Transfer Student Featured in Ivy League School Newspaper
- TCC Enters Partnership with Norman Public Schools
 - Norman Public Schools requested a TCC partnership to offer high school students an opportunity to enroll in TCC's Dual Credit Program. Norman Public Schools was looking for an institution that would allow their students to earn an associate degree completely online while in high school starting

in their junior year. Norman Public Schools discussed the partnership with their local partners first.

(Handout: President's Highlights)

EXECUTIVE SESSION

[Proposed vote to go into executive session pursuant to Title 25 Oklahoma Statutes, Section 307(B)(1), discussing the employment, hiring, appointment, promotion, demotion, disciplining or resignation of any individual salaried public officer or employee. The Board will discuss the semi-annual presidential review.]

A motion was made by Regent Lawhorn and seconded by Regent Mitchell to recess the regular meeting. The Chair called for a vote. **Motion carried unanimously by voice vote.**

The Board discussed President Goodson's semi-annual review. No action was taken.

A motion was made by Regent Combs and seconded by Regent Mitchell to reconvene the regular meeting. The Chair called for a vote. **Motion carried unanimously by voice vote.**

ADJOURNMENT

A motion was made by Regent Cornell and seconded by Regent Regan to adjourn the meeting. The Chair called for a vote. **Motion carried unanimously by voice** vote.

The next meeting of the Tulsa Community College Board of Regents will be held on Thursday, February 15, 2024, at 2:30 p.m. at Northeast Campus, 3727 East Apache Street, Tulsa, OK, Seminar Center, Building 3, Room NCAB-121.

The meeting adjourned at 4:40 p.m.

Respectfully submitted,

ATTEST:

Paul Cornell, Secretary

Board of Regents

Leigh B. Goodson President & CEO

James Beavers, Chair

Board of Regents

Tulsa Community College Board of Regents Minutes for the Regular Meeting on January 18, 2023 Page 12 of 12

Certificate, Aircraft Dispatch	Suspend Program	Suppressing program .The Dispatch I and II courses need a certified FAA Dispatcher to teach this course. In the last academic year, we were unable to find an adjunct instructor to teach this course leading to many course substitutions for graduating students. Many enrollments in this certificate was due to it being embedded in the Professional Pilot degree. That program is undergoing changes and dropping the Dispatch I and II classes which will put this class on the low enrollment/low graduation list each semester as less than 7 students test for the FAA dispatch certificate each summer. We will review the relevance of this certificate to the workforce demand for this position in the state, develop relationships with dispatch industry partners if warranted, and reinstate this certificate if data analysis indicates it's activation fulfills a gap in the industry pipeline. If not, we will submit to delete this certificate from our catalog.
	,	
AC Engine guing Electrical		There are multiple engineering programs at TCC including an AS in Engineer that works for several engineering majors
AS Engineering, Electrical	Dalata D	and transfer partners.
Engineering option	Delete Program	
AS Engineering, Engineering	Madifu Dua sua	Changed the engineering requirements to allow transferability to a transfer partner that recently had changes to their
Option	Modify Program	program. The number of credit hours remain the same.

Name of Fee	Type of Fee	Course Number(s)	Assessed	New Fee	Fee \$ Current	Fee \$ Proposed	Fee \$ Change	Fee % Change	New Revenue FY25	Total Revenue FY25 Describe basis for the amount of the fee:	Describe basis for the use of revenue collected:	Consequences if fee is not approved:	Comments:
Professional Pilot: Single -Engine Aircraft, flight and Instruction Dual	n Special Instruction Fee	AVST 2181, AVST 2182	Per Use	No	214.00	0.00	-214.00		-3,210	0		We would be overcharging the student.	These courses are being suppressed due to changes in other courses in the professional pilot program. This form is to remove the dual instruction flight fee associated with both courses.
Professional Pilot: Single -Engine Aircraft, flight and Instruction Solo	n Special Instruction Fee	AVST 2181, AVST 2182	Per Use	No	189.00	0.00	-189.00		-2,700	0		We would be overcharging the student.	These courses are being suppressed due to changes in other courses in the professional pilot program. This form is to remove the dual instruction flight fee associated with both courses.
Professional Pilot: Multi Engine Aircraft, Flight & Instruction Dual	Special Instruction Fee	AVST 2181, AVST 2182	Per Use	No	350.00	0.00	-350.00		-5,250	0		We would be overcharging the student.	These courses are being suppressed due to changes in other courses in the professional pilot program. This form is to remove the dual instruction flight fee associated with both courses.
Professional Pilot: Single -Engine Aircraft, flight and Instruction Dual	n Special Instruction Fee	AVST 2363	Per Use	No	0.00	214.00	214.00		14,980	Students from AVST 2363 will use be charged the fee of plane they use only. The fee is per flight hour.	This fee is billed directly to the student.	The student wouldn't fly or the college would absorb the cost.	The total revenue is on the assumption of 14 hours of flight time. However this could be a mix of dual or solo.
Professional Pilot: Single -Engine Aircraft, flight and Instruction Solo	n Special Instruction Fee	AVST 2363	Per Use	No	0.00	189.00	189.00		13,230	Students from AVST 2363 will use be charged the fee of plane they use only. The fee is per flight hour.	This fee is billed directly to the student.	The student wouldn't fly or the college would absorb the cost.	The total revenue is on the assumption of 14 hours of flight time. However this could be a mix of dual or solo.
Professional Pilot: Multi Engine Aircraft, Flight & Instruction Dual	Special Instruction Fee	AVST 2363,2553	Per Use	No	0.00	350.00	350.00		24,500	Students from AVST 2363 will use be charged the fee of plane they use only. The fee is per flight hour.	This fee is billed directly to the student.	The student wouldn't fly or the college would absorb the cost.	The total revenue is on the assumption of 14 hours of flight time. However this could be a mix of dual or solo.
Recording Student Technology Fee	Special Instruction Fee	MUSC 1053, 2223	Per Course	Yes	0.00	25.00	25.00		1,000	1,000 This will cover licensing fees for software needed for the course	Will be used to pay the vendor fo the software.	College would absorb the cost.	This will cover licensing fees for software needed for the course.
NURS Traditional Assess Fee- Kaplan Fee	Testing-Clinical Service Fee	NURS 1114, NURS 2213	Per Course	No	77.50	165.00	87.50	113%	35,000	Kaplan has increased their fees 66,000 slightly and we have a new contract effective June 1, 2023.	Will be used to pay the vendor fo exam.	College would absorb the cost.	Kaplan has increased their fees slightly and we have a new contract effective June 1, 2023. This fee increase will cover the cost of Kaplan resources and testing used throughout the nursing program. It will also cover the cost of the NCLEX Review (previously paid as a separate fee). It will be added to each Adult Health Course in the program as the student progresses throughout the program. Kaplan has agreed to wait until the new cohorts begin in Fall 2024 to increase the fees.
NURC Nurs Career Mobility AssessFee (NURC) Kaplan Fee	Testing-Clinical Service Fee	NURS 1213, NURS 2352	Per Course	No	103.00	220.00	117.00	114%	23,400	Kaplan has increased their fees 44,000 slightly and we have a new contract effective June 1, 2023.	Will be used to pay the vendor fo exam.	College would absorb the cost.	Kaplan has increased their fees slightly and we have a new contract effective June 1, 2023. This fee increase will cover the cost of Kaplan resources and testing used throughout the nursing program. It will also cover the cost of the NCLEX Review (previously paid as a separate fee). It will be added to each Adult Health Course in the program as the student progresses throughout the program. Kaplan has agreed to wait until the new cohorts begin in Fall 2024 to increase the fees.

Professional Pilot Single Aircraft, Flight Instruction, Dual for 172RG only	Special Instruction Fee													The 172RG is an older aircraft with steam
11/2KG viny		AVST 2023, AVST 2156, AVST 2353, AVST 2363, AVST 2132, AVST 2182	Per Use	No	189.00	154.00	-35.00	-19%	-2,100	9,240	Cost to rent aircraft.	This fee is billed directly to the student.	We would be overcharging the student.	gauge instrumentation. The cost to rent this aircraft has been equal to the new 2014 G1000 equipped aircraft which are technically advanced. We are seeking to redefine the cost of the 172RG to be in alignment with market value rentals for the age and instrumentation in that aircraft.
Nursing Lab Fee	Classroom/Laboratory Supply and Material Fee	NURS 2234	Per Course	No	0.00	12.00	12.00		2,400	2,400	Lab Fee: student consumable lab supplies	purchase lab/instructional materials.	College would absorb the cost.	This is a lab fee that should have been in effect when the course was created and combined Maternal Newborn Nursing with Pediatrics Nursing.
Student Membership in AOTA	Special Instruction Fee	OCTA 2263	Per Course	Yes	0.00	78.00	78.00		1,560	1,560	Direct cost of service.	Will be used to pay for memberships for students.	College would absorb the cost.	The course fee of \$78 to OCTA 2263 is requested to cover the cost of student membership in the American Occupational Therapy Association. At this time the students are required to purchase it for the course. This included ethics documents and other assignments for class.
OT Knowledge Exam	Testing-Clinical Service Fee	OCTA 2263	Per Course	Yes	0.00	15.00	15.00		300	300	Cover cost of exam	Will be used to pay vendor for exam.	College would absorb the cost.	The course fee of \$15 to OCTA 2263 is requested to be able to add the Occupational Therapy Knowledge Exam to the course. This exam is offered through the National Board for Certification in Occupational Therapy and provides information to our OTA program to analyze students' performance related to the validated domains and task statements for entry-level practice. The fee requested covers the exact cost of the test for each student.
Examsoft PTA Testing Fees	Special Instruction Fee	PHTA 1303, 1383, 2543, 2113	Per Course	No	35.60	0.00	-35.60		-1,994	(Examsoft no longer being utilized.
Rad Tech Boot Camp	Special Instruction Fee	RADT 1313	Per Course	No	190.00	220.00	30.00	16%	900	6,600	Direct cost of service	Will be used to pay vendor for boot camp.	College would absorb the cost.	Product Price Increase.
Background check	Special Instruction Fee	RADT 1324	Per Course	No	44.00	0.00	-44.00		-1,320	(•		Moved all fees of this course
Immunization Fee	Special Instruction Fee	RADT 1324	Per Course	No	35.00	0.00	-35.00		-1,050	(Moved all fees of this course
Drug Testing Fee	Special Instruction Fee	RADT 1324	Per Course	No	40.00	0.00	-40.00		-1,200	(Moved all fees of this course
Kettering Registry Review	Special Instruction Fee	RADT 2323	Per Course	No	165.00	219.00	54.00	33%	1,620	6,570	Kettering increased fees for Radiography seminar registry review.	Pay Kettering for registry review.	College would absorb the cost.	Kettering increased fees for Radiography seminar registry review.
Respiratory Clinical Tracker Fee	Special Instruction Fee	RESP 1414	Per Course	No	140.00	150.00	10.00	7%	250	3,750	Increase in cost of previous fee.	Pay for tracking system.	College would absorb the cost.	Will be updating fees to incorporate the fees associated with the new clinical tracking system.
RESP Clinical SE	Special Instruction Fee	RESP 2102	Per Course	No	149.00	0.00	-149.00		-3,725	(Moving Fee from one course to another based on course changes			Moving Fee from one course to another based on course changes
RESP Clinical SE	Special Instruction Fee	RESP 2512	Per Course	No	0.00	149.00	149.00		3,725	3,725	Moving Fee from one course to another based on course changes			Moving Fee from one course to another based on course changes
Surgical Technology Lab Fee	Special Instruction Fee	SRGT 1123	Per Course	No	0.00	50.00	50.00		900	900	Lab Fee: student consumable lab supplies	Purchase lab/instructional materials.	College would absorb the cost.	Changed course to a lab course. Lab fee added to cover consumables.
Malpractice Insurance	Special Instruction Fee	NURS 2442	Per Course	No	13.00	0.00	-13.00		-3,900	(Nursing 2442 will be replaced by NURS 2462 and will require the malpractice insurance.	To purchase required malpractice insurance.	TCC would overcharge the student	Nursing 2442 will be replaced by NURS 2462 and will require the malpractice insurance.

Malpractice Insurance	Special Instruction Fee	NURS 2462	Per Course	No	0.00	13.00	13.00	3,900		Nursing 2442 will be replaced by NURS 2462 and will require the malpractice insurance.	To purchase required malpractice insurance.	College would absorb the cost.	Nursing 2442 will be replaced by NURS 2462 and will require the malpractice insurance.
Nursing Clinical Tracker (NURT)	Special Instruction Fee	NURS 2442	Per Course	No	20.00	0.00	-20.00	-6,000		Nursing 2442 will be replaced by NURS 2462 and will require the tracker fee.	Pay for tracking system.	TCC would overcharge the student	Nursing 2442 will be replaced by NURS 2462 and will require the tracker fee.
Nursing Clinical Tracker (NURT)	Special Instruction Fee	NURS 2462	Per Course	No	0.00	20.00	20.00	6,000		Nursing 2442 will be replaced by NURS 2462 and will require the tracker fee.	Pay for tracking system.	College would absorb the cost.	Nursing 2442 will be replaced by NURS 2462 and will require the tracker fee.
NBSTSA Secure Practice Exam	Testing-Clinical Service Fee	SRGT 2442	Per Course	Yes	0.00	50.00	50.00	900	900	Exam Fee	Used to pay vendor for exam.	College would absorb the cost.	Practice Exam Fee
AST Cert Membership guide	Special Instruction Fee	SRGT 2521	Per Course	No	0.00	254.00	254.00	4,572	4,572	Direct Cost of service	Used to pay vendor for membership	College would absorb the cost.	AST Gold Bundle (NBSTSA Certification Fee, AST Professional Membership, AST Study Guide) Allows for web based certification testing prior to graduation.
Surgical Technology Lab Fee	Special Instruction Fee	SRGT 2435	Per Course	No	50.00	0.00	-50.00	-900	0				Materials for class are now non consumables.
Engineering Course Lab Fee	Classroom/Laboratory Supply and Material Fee	ENGT 1313	Per Course	No	12.00	0.00	-12.00	-180		Removing Lab Fee since course no longer lab class.	Removing Lab Fee since course no longer lab class.	TCC would overcharge the student	This course was a lab and is no longer a lab.
Engineering Lab Tech fee	Special Instruction Fee	ENGT 1313	Per Course	No	33.00	0.00	-33.00	-495	0	Removing Lab Fee since course no longer lab class.	Removing Lab Fee since course no longer lab class.	TCC would overcharge the student	This course was a lab and is no longer a lab.
Science Lab Fee	Classroom/Laboratory Supply and Material Fee	BIOL 1414, 1424	Per Course	No	0.00	22.00	22.00	35,200	35,200	Lab Fee: student consumable lab supplies	Purchase lab/instructional materials.	College would absorb the cost.	New Biology Lab course. This is a common lab fee to cover lab consumables.

ADDENDUM FOR PERSONNEL CONSENT ITEMS:

Items listed under Personnel Consent Items will be approved by one motion without discussion. If discussion on an item is desired, the item will be removed from the "Consent Agenda" and considered separately at the request of a Board member.

APPOINTMENT:

Lauren Goodpaster, Assistant Professor Nursing School of Health Sciences 10 month January 2, 2024

> Lauren has earned her Master of Science in Nursing Education from Oklahoma Wesleyan University. Lauren has also earned her Bachelor of Science in Nursing from Indiana Wesleyan University in Marion, Indiana. Lauren has over ten years of registered nursing experience.

RE	TIR	EM	IEN	т.
L			1 1 1	

None.

SEPARATION:

Jamie Hart, Assistant Professor Medical Lab/Phlebotomy Health Sciences Southeast Campus May 13, 2024

Salary: \$ 74,000

PROMOTION TO ASSOCIATE PROFESSOR:

Laura Garrett, Liberal Arts and Public Service, Psychology, Metro Campus

TULSA COMMUNITY COLLEGE FINANCIAL

REPORT(S)

MONTHS ENDING NOVEMBER 30, 2023 and

DECEMBER 31, 2023

TULSA COMMUNITY COLLEGE STATEMENT OF REVENUE AND EXPENDITURES COMPARISON FOR THE PERIOD ENDING NOVEMBER 30, 2023 AND NOVEMBER 30, 2022

NOVEMBER FY24 NOVEMBER FY23 Percent of Percent of Percent Year to date \$ Change **Budget** Year to date Budget **Budget Budget** Change Revenue **Education & General** State Appropriations 40,775,213 18,327,643 44.9% \$ 32.957.050 \$ 15,926,661 48.3% Ś 2.400.982 15 1% Revolving Fund 1,500,000 429,986 28.7% 1,936,906 58.2% (697,945) -61.9% 1,127,932 **Resident Tuition** 27,885,045 13,774,156 49.4% 28,598,786 14,281,141 49.9% (506,985)-3.6% 927,076 48.8% 2.343.890 39.6% 109.162 11.8% Non-Resident Tuition 2,125,228 1.036.238 Student Fees 7.111.396 3,017,200 42 4% 7.130.931 3.161.960 44.3% (144,760)-4.6% **Local Appropriations** 51,500,000 17,300,000 33.6% 48,000,000 17,000,000 35.4% 300,000 1.8% Total 130.896.882 41.2% 120.967.563 43.3% 1.460.455 2.8% 53.885.223 52,424,769 HFFRF 0.0% -100.0% Federal Student Grants - HEERF II&III \$ \$ \$ 1,500,000 1,508,245 100.5% \$ (1,508,245)Federal Institutional Aid - HEERF II&III 0.0% 28.500.000 10.536.990 37.0% (10.536.990) -100.0% Total \$ 0.0% 30,000,000 12,045,235 40.2% (12,045,235) -100.0% **Auxiliary Enterprises** Ś 300.000 123.567 41.2% Ś 525.000 109.878 20.9% 13.689 12% Campus Store Ś Ś Student Activities 1,900,000 980,787 51.6% 1,900,000 1,083,461 57.0% (102,674)-9.5% Other Auxiliary Enterprises 45.7% 3,500,000 -0.4% 3,500,000 1,599,272 1,606,073 45.9% (6,801)2,703,626 47.4% 2,799,412 47.2% (95,785) -3.4% Total 5,700,000 5,925,000 Restricted Federal Grants 3,767,861 671,775 17.8% Ś 4,185,000 464,764 11.1% Ś 207,011 44.5% 3,180,622 148,459 4.7% 1,437,500 32.3% (1,289,041) -89.7% State Grants 4,456,979 3 814 596 1.029,760 27.0% 0.0% 55 565 Private Grants 974.195 5.7% ARPA Grants 5,400,265 329,109 6.1% 0.0% 329,109 0.0% 8,641,979 Total 16,163,344 2,179,102 13.5% Ś 2,876,459 33.3% (697,357) -24.2% Capital 2,600,000 62.8% 55.1% -4.9% Construction - State (295) Ś 1.631.934 3.116.400 1.716.400 (84.466) Construction - Non State (483) 2,000,000 0.0% 7,500,000 139,662 1.9% (139,662) -100.0% \$ Total 4.600.000 1 631 934 35.5% 10.616.400 1.856.062 17 5% (224.128)-12.1% **TOTAL REVENUE** 157,360,226 60,399,886 38.4% 176,150,942 72,001,937 40.9% (11,602,051) -16.1% Expenditures **Education & General** 56.539.244 50.516.742 2.982.077 17.9% 19.635.053 34.7% Ś 16.652.976 33.0% Ś Instruction **Public Service** 1,029,695 355,078 34 5% 982,076 349,991 35.6% 5,087 1.5% Academic Support 20,124,086 8,238,684 40.9% 18,732,346 7,117,900 38.0% 1.120.784 15.7% 10.735.736 40.9% 11.121.621 3.832.937 34.5% 558.417 14.6% 4.391.354 Student Services Institutional Support 16,078,205 6,848,943 42.6% 14,344,843 5,987,421 41.7% 861,522 14.4% Operation/ Maintenance of Plant 18,089,754 7,950,951 44.0% 17,789,214 7,767,488 43.7% 183,463 2.4% **Tuition Waivers** 4,700,000 2,599,795 55.3% 4,300,000 2,341,666 54.5% 258,130 11.0% Scholarships 4.900.000 5.300.000 2.133.220 40.2% 296.285 13.9% 2.429.505 49.6% Total 132,196,720 52,449,363 39.7% 123,086,842 46,183,600 37.5% 6,265,763 13.6% HEERF Federal Student Grants - HEFRE II&III Ś \$ 0.0% Ś 1 500 000 1 135 873 75 7% Ś (1 135 873) -100.0% Federal Institutional Aid - HEERF II&III 0.0% 6,000,000 3,658,421 61.0% (3,658,421)-100.0% Federal Institutional Aid - Lost Revenue 12,000,000 3,242,550 27.0% 22,500,000 2,805,757 12.5% 436,793 15.6% \$ 3,242,550 27.0% 7,600,052 (4,357,502)-57.3% Total 12,000,000 \$ \$ 30,000,000 25.3% \$ **Auxiliary Enterprises** Campus Store 132,000 \$ 65,229 49.4% Ś 130,500 65,702 50.3% \$ (473)-0.7% 2.399.000 598,448 24.9% 1,900,000 343.807 18.1% 254.641 74.1% Student Activities Other Auxiliary Enterprises 8,870,000 2,000,383 22.6% 7,623,500 1,850,200 24.3% 150.183 8.1% 11,401,000 23.4% 23.4% Total 2,664,060 9,654,000 2,259,709 404,351 17.9% Restricted Federal Grants 3,767,861 \$ 678,066 18.0% Ś 4.185.000 565.618 13.5% Ś 112.448 19.9% 179,630 4,456,979 1,502,655 33.7% (1,323,025) -88.0% State Grants 3,180,622 5.6% Private Grants 3.814.596 1,268,377 33.3% 1.042.414 0.0% 225,963 21.7% ARPA Grants 5.400.265 196,446 3.6% 0.0% 196,446 0.0% 16,163,344 2,322,520 14.4% 8,641,979 3,110,687 36.0% (788,167) -25.3% Total Capital Construction - State (295) 2,600,000 \$ 603,454 23.2% 3,116,400 438,486 14.1% \$ 164.968 37.6% Construction - Non State (483) 2,000,000 48,869 2.4% 7,500,000 885,264 11.8% (836,395.55) -94.5% Total 14.2% 10.616.400 12.5% -50.7% 4.600.000 652.322 1.323.750 (671.428)TOTAL EXPENDITURES \$ 176,361,064 61.330.815 34.8% \$ 181,999,221 Ś 60,477,798 33.2% 853,017 1.4%

TULSA COMMUNITY COLLEGE EXPENDITURE SUMMARY BY CATEGORY FOR THE PERIOD ENDING NOVEMBER 30, 2023 AND NOVEMBER 30, 2022

NOVEMBER FY24 NOVEMBER FY23

		N	OVEM				OVEM	BER FY23					
		Budget	v	oar to data	Percent of		Dudget	V	ar to data	Percent of		¢ Chango	Dorsont Change
		Budget		ear to date	Budget		Budget		ear to date	Budget		\$ Change	Percent Change
EDUCATION AND GENERAL													
Salaries & Wages													
Faculty	\$	23,972,867	\$	7,675,012	32.0%	\$	20,334,088	\$	6,464,571	31.8%	\$	1,210,441	18.7%
Adjunct Faculty		10,500,000		4,864,122	46.3%		11,000,000		4,375,763	39.8%		488,358	11.2%
Professional		14,596,950		5,783,205	39.6%		13,180,480		5,161,177	39.2%		622,028	12.1%
Classified Exempt		2,624,252		964,600	36.8%		1,978,693		863,632	43.6%		100,968	11.7%
Classified Hourly		19,104,680		6,785,352	35.5%		18,004,571		5,964,604	33.1%		820,748	13.8%
TOTAL	\$	70,798,750	\$	26,072,290	36.8%	\$	64,497,832	\$	22,829,747	35.4%	\$	3,242,543	14.2%
- 44 - 4													
Staff Benefits	\$	28,315,327	\$	10,008,424	35.3%	\$	26,729,010	\$	9,468,968		\$	539,457	5.7%
Professional Services		2,481,400		1,188,456	47.9%		2,634,000		996,626	37.8%		191,830	19.2%
Operating Services		17,172,743		7,635,772	44.5%		16,037,800		6,563,171	40.9%		1,072,601	16.3%
Travel Utilities		315,700 2,030,000		155,804 1,084,616	49.4% 53.4%		310,200 1,650,000		132,207 882,028	42.6% 53.5%		23,597 202,588	17.8% 23.0%
Tuition Waivers		4,700,000		2,599,795	55.3%		1,628,000		2,341,666	143.8%		258,130	11.0%
Scholarships		4,900,000		2,429,505	49.6%		4,300,000		2,133,220	49.6%		296,285	13.9%
Furniture & Equipment		1,482,800		1,274,701	86.0%		5,300,000		835,968	15.8%		438,733	52.5%
TOTAL	\$	132,196,720	\$	52,449,363	39.7%	\$	123,086,842	\$	46,183,601	37.5%	\$	6,265,762	13.6%
											_		
HEERF													
Federal Student Grants - HEERF II&III	\$	-	\$	-	0%	\$	1,500,000	\$	1,135,873	75.7%	\$	(1,135,873)	-100.0%
Federal Institutional Aid - HEERF II&III		-		-	0.0%		6,000,000		3,658,421	61.0%		(3,658,421)	-100.0%
Federal Institutional Aid - Lost Revenue		12,000,000		3,242,550	27.0%		22,500,000		2,805,757	12.5%		436,793	15.6%
TOTAL	\$	12,000,000	\$	3,242,550	27.0%	\$	30,000,000	\$	7,600,052	25.3%	\$	(4,357,502)	-57.3%
CAMPUS STORE													
Bond Principal and Expense	\$	132,000	\$	65,229	49.4%		130,500		65,702	50.3%		(473)	-0.7%
TOTAL	\$	132,000	\$	65,229	49.4%	\$	130,500	\$	65,702	50.3%	\$	(473)	-0.7%
STUDENT ACTIVITIES													
Salaries & Wages													
Professional	\$	5,000	\$	44,998	900.0%	\$	135,000	\$	900		\$	44,098	4899.7%
Classified Hourly	\$	400,000	<u> </u>	191,645	47.9%	_	535,000	_	145,266	27.2%	_	46,379	31.9%
Total Salaries & Wages	\$	405,000	\$	236,642	58.4%	\$	670,000	\$	146,166	21.8%	\$	90,476	61.9%
Staff Benefits	\$	200,000	\$	88,904	44.5%	\$	300,000	\$	61,311	20.4%	ć	27,592	45.0%
Professional Services	Ą	5,000	ڔ	69,735	1394.7%	۲	70,000	ڔ	550	0.8%	ب	69,185	12579.1%
Operating Services		739,000		195,705	26.5%		260,000		130,696	50.3%		65,009	49.7%
Travel		50,000		7,462	14.9%		20,000		5,084	25.4%		2,379	46.8%
Furniture & Equipment		1,000,000			0.0%		580,000		-	0.0%		_,-,-,-	0.0%
Items for Resale		-		-	0.0%		-		-	0.0%		-	0.0%
TOTAL	\$	2,399,000	\$	598,448	24.9%	\$	1,900,000	\$	343,807	18.1%	\$	254,641	74.1%
OTHER AUXILIARY ENTERPRISES													
Salaries & Wages													
Professional	\$	250,000	\$	100,138	40.1%	\$	135,000	\$	70,111	51.9%	\$	30,027	42.8%
Adjunct Faculty		300,000		123,879	41.3%		325,000		101,891	31.4%		21,988	21.6%
Classified Hourly		200,000		42,453	21.2%		300,000		47,801	15.9%		(5,348)	-11.2%
Total Salaries & Wages	\$	750,000	\$	266,470	35.5%	\$	760,000	\$	219,803	28.9%	\$	46,667	21.2%
a. ma . c.													25 50/
Staff Benefits	\$	150,000	\$	60,500	40.3%	\$	140,000	\$	48,123	34.4%	Ş	12,377	25.7%
Professional Services		990,000 6,127,500		435,306	44.0% 13.0%		600,000		560,305	93.4% 25.8%		(124,999)	-22.3%
Operating Services Travel		50,000		796,238 13,381	26.8%		2,495,000 65,000		644,833 14,486	22.3%		151,404	23.5% -7.6%
Utilities		800,000		361,538	45.2%		800,000		294,009	36.8%		(1,105) 67,529	23.0%
Scholarship & Refunds		2,500		1,065	42.6%		43,000		890	2.1%		175	19.7%
Bond Principal and Expense		-		65,229	0.0%		1,120,500		65,702	5.9%		(473)	-0.7%
Furniture & Equipment		-		656	0.0%		1,600,000		2,049	0.1%		(1,393)	-68.0%
Items for Resale		_		-	0.0%		_,		-,	0.0%		-	0.0%
TOTAL	\$	8,870,000	\$	2,000,383	22.6%	\$	7,623,500	\$	1,850,200	24.3%	\$	150,183	8.1%
	<u> </u>		<u> </u>	,		÷					<u></u>		
CAPITAL													
Construction - State (295)	\$	2,600,000	\$	603,454	23.2%	\$	3,116,400	\$	438,486	14.1%	\$	164,968	37.6%
Construction - Non State (483)		2,000,000		48,869	2.4%	_	7,500,000		885,264	11.8%		(836,396)	-94.5%
TOTAL	\$	4,600,000	\$	652,322	14.2%	\$	10,616,400	\$	1,323,750	12.5%	\$	(671,428)	-50.7%

TULSA COMMUNITY COLLEGE STATEMENT OF REVENUE AND EXPENDITURES COMPARISON FOR THE PERIOD ENDING DECEMBER 31, 2023 AND DECEMBER 31, 2022 DECEMBER FY24 DECEMBER FY24

Percent of Percent of Percent \$ Change **Budget** Year to date Budget **Budget** Year to date **Budget** Change Revenue **Education & General** State Appropriations 40,775,213 21.952.616 53.8% \$ 32.957.050 \$ 18.488.780 56.1% \$ 3.463.836 18 7% Revolving Fund 1,500,000 593,043 39.5% 1,936,906 1,847,088 95.4% (1,254,045) -67.9% **Resident Tuition** 27,885,045 15,003,367 53.8% 28,598,786 15,550,507 54.4% (547,140)-3.5% 1,128,712 53.1% 2.343.890 42.1% Non-Resident Tuition 2,125,228 987.847 140.865 14.3% Student Fees 7.111.396 3,286,456 46.2% 7.130.931 3.445.105 48 3% (158,649)-4.6% **Local Appropriations** 51,500,000 21,300,000 41.4% 48,000,000 20,500,000 42.7% 800,000 3.9% Total 130.896.882 63.264.194 48.3% 50.3% 2.444.867 4.0% 120.967.563 60.819.327 HFFRF 0.0% Federal Student Grants - HEERF II&III \$ \$ 1,500,000 1,508,245 100.5% \$ (1,508,245)-100.0% Federal Institutional Aid - HEERF II&III 0.0% 28.500.000 11.451.658 40.2% (11.451.658) -100.0% Total \$ 0.0% 30,000,000 12,959,903 43.2% (12,959,903) -100.0% **Auxiliary Enterprises** Ś 300.000 123.615 41.2% Ś 525.000 109.878 20.9% 13.737 13% Campus Store Ś Ś Student Activities 1,900,000 1,081,635 56.9% 1,900,000 1,353,845 71.3% (272,210)-20.1% Other Auxiliary Enterprises 3,500,000 (325,041)3,500,000 1,796,437 51.3% 2,121,478 60.6% -15.3% 52.7% (583,514) -16.3% Total 5,700,000 3,001,687 5,925,000 3,585,201 60.5% Restricted Federal Grants 3,767,861 847,817 22.5% Ś 4,185,000 588,901 14.1% Ś 258,916 44.0% 158,639 5.0% 1,454,925 32.6% (1,296,286) -89.1% State Grants 3,180,622 4,456,979 3 814 596 1.029,760 27.0% 1.041.547 0.0% (11.787)Private Grants -1 1% ARPA Grants 5,400,265 329,109 6.1% 0.0% 329,109 0.0% 8,641,979 3,085,373 Total 16,163,344 Ś 2,365,325 14.6% Ś 35.7% (720,049) -23.3% Capital 2,600,000 66.0% 0.0% Construction - State (295) 1.716.400 3.116.400 1.716.400 55.1% Ś Construction - Non State (483) 2,000,000 0.0% 7,500,000 139,662 1.9% (139,662)-100.0% \$ 1.716.400 Total 4.600.000 37 3% 10.616.400 1.856.062 17 5% (139.662) -7.5% **TOTAL REVENUE** 157,360,226 70,347,605 176,150,942 82,305,865 (11,958,260) -14.5% 44.7% 46.7% Expenditures **Education & General** 56.539.244 50.516.742 20.688.124 41.0% 15.6% 23.923.236 42.3% Ś Ś 3.235.111 Instruction **Public Service** 1,029,695 424,526 41 2% 982,076 361,333 36.8% 63,192 17.5% Academic Support 20,124,086 9,755,377 48.5% 18,732,346 8,266,477 44.1% 1.488.900 18.0% 10.735.736 5.196.010 48.4% 11.121.621 4.584.647 41.2% 611.364 13.3% Student Services Institutional Support 16,078,205 8,159,641 50.7% 14,344,843 7,115,524 49.6% 1,044,116 14.7% Operation/ Maintenance of Plant 18,089,754 9,938,859 54.9% 17,789,214 9,054,460 50.9% 884,400 9.8% **Tuition Waivers** 4,700,000 2,623,593 55.8% 4,300,000 2,356,271 54.8% 267,322 11.3% Scholarships 4.900.000 5.300.000 2.209.762 41.7% 2.607.722 53.2% 397.960 18.0% Total 132,196,720 62,628,964 47.4% 123,086,842 54,636,599 44.4% 7,992,365 14.6% HEERF 0.0% Federal Student Grants - HEFRE II&III Ś \$ 1 500 000 1 135 873 75 7% Ś (1 135 873) -100.0% Federal Institutional Aid - HEERF II&III 0.0% 6,000,000 3,658,421 61.0% (3,658,421)-100.0% 3,514,488 3,046,720 Federal Institutional Aid - Lost Revenue 12,000,000 29.3% 22,500,000 13.5% 467,768 15.4% 30,000,000 \$ 3,514,488 29.3% \$ 7,841,014 (4,326,527)Total 12,000,000 \$ 26.1% \$ -55.2% **Auxiliary Enterprises** Campus Store 132,000 \$ 76,101 57.7% Ś 130,500 76,652 58.7% \$ (552)-0.7% 2.399.000 729.809 30.4% 1,900,000 412,572 21.7% 317,238 76.9% Student Activities Other Auxiliary Enterprises 8,870,000 2,383,627 26.9% 7,623,500 2,290,037 30.0% 93.590 4.1% 11,401,000 410,276 14.8% Total 3,189,537 28.0% 9,654,000 2,779,261 28.8% Restricted Federal Grants Ś 3,767,861 \$ 798.713 21.2% Ś 4.185.000 720.300 17.2% Ś 78.413 10.9% 198,997 4,456,979 1,543,176 34.6% (1,344,179) -87.1% State Grants 3,180,622 6.3% Private Grants 3.814.596 1,414,158 37.1% 1.372.082 0.0% 42,076 3.1% ARPA Grants 5.400.265 223,708 4.1% 0.0% 223,708 0.0% 16,163,344 2,635,576 16.3% 8,641,979 42.1% -27.5% Total 3,635,558 (999,982)Capital Construction - State (295) 2,600,000 \$ 733.266 28.2% 3,116,400 661.220 21.2% 72.046 10.9% Construction - Non State (483) 2,000,000 49,364 2.5% 7,500,000 1,048,789 14.0% (999,424.82) -95.3% Total 17.0% 10.616.400 16.1% -54.2% 4.600.000 782.630 1.710.009 (927.379) TOTAL EXPENDITURES \$ 176,361,064 72.751.194 41.3% \$ 181,999,221 Ś 70,602,441 38.8% 2.148.754 3.0%

TULSA COMMUNITY COLLEGE EXPENDITURE SUMMARY BY CATEGORY FOR THE PERIOD ENDING DECEMBER 31, 2023 AND DECEMBER 31, 2022

DECEMBER EV24 DECEMBER 51, 2023 AND DECEMBER 51,

		D	DECEMBER FY24				DECEMBER FY23						
					Percent of					Percent of			
		Budget	Y	ear to date	Budget		Budget	Y6	ear to date	Budget		\$ Change	Percent Change
EDUCATION AND GENERAL													
Salaries & Wages													
Faculty	\$	23,972,867	\$	9,559,443	39.9%	\$	20,334,088	\$	8,067,784	39.7%	\$	1,491,659	18.5%
Adjunct Faculty	*	10,500,000	,	5,956,398	56.7%	*	11,000,000	,	5,360,506	48.7%	7	595,892	11.1%
Professional		14,596,950		6,953,394	47.6%		13,180,480		6,194,855	47.0%		758,539	12.2%
Classified Exempt		2,624,252		1,163,612	44.3%		1,978,693		1,043,383	52.7%		120,229	11.5%
Classified Hourly		19,104,680		8,297,214	43.4%		18,004,571		7,237,521	40.2%		1,059,692	14.6%
TOTAL	\$	70,798,750	\$	31,930,060	45.1%	\$	64,497,832	\$	27,904,050	43.3%	\$	4,026,011	14.4%
Staff Benefits	\$	28,315,327	\$	12,150,854	42.9%	\$	26,729,010	\$	11,532,056	43.1%	\$	618,798	5.4%
Professional Services		2,481,400		1,445,591	58.3%		2,634,000		1,194,565	45.4%		251,026	21.0%
Operating Services		17,172,743		9,158,653	53.3%		16,037,800		7,370,557	46.0%		1,788,096	24.3%
Travel		315,700		190,674	60.4%		310,200		160,842	51.9%		29,831	18.5%
Utilities		2,030,000		1,167,071	57.5%		1,650,000		1,047,990	63.5%		119,081	11.4%
Tuition Waivers Scholarships		4,700,000		2,623,593	55.8%		1,628,000		2,356,271	144.7%		267,322	11.3%
Furniture & Equipment		4,900,000 1,482,800		2,607,722 1,354,745	53.2% 91.4%		4,300,000 5,300,000		2,209,762 860,506	51.4% 16.2%		397,960 494,239	18.0% 57.4%
TOTAL	Ś	132,196,720	\$	62,628,964	47.4%	\$	123,086,842	\$	54,636,599	44.4%	\$	7,992,365	14.6%
TOTAL	<u>, , </u>	132,130,720	<u>,</u>	02,020,304	47.470	7	123,000,042	<u>, , , , , , , , , , , , , , , , , , , </u>	34,030,333	44.470	<u>, </u>	7,332,303	14.070
HEERF													
Federal Student Grants - HEERF II&III	\$	_	\$	_	0%	\$	1,500,000	\$	1,135,873	75.7%	\$	(1,135,873)	-100.0%
Federal Institutional Aid - HEERF II&III	Ψ.	_	Ψ.	_	0.0%	~	6,000,000	Ψ.	3,658,421	61.0%	Ψ.	(3,658,421)	-100.0%
Federal Institutional Aid - Lost Revenue		12,000,000		3,514,488	29.3%		22,500,000		3,046,720	13.5%		467,768	15.4%
TOTAL	\$	12,000,000	\$	3,514,488	29.3%	\$	30,000,000	\$	7,841,014	26.1%	\$	(4,326,526)	-55.2%
						_	<u> </u>		, ,		_	<u>, , , , , , , , , , , , , , , , , , , </u>	
CAMPUS STORE													
Bond Principal and Expense	\$	132,000	\$	76,101	57.7%		130,500		76,652	58.7%		(552)	-0.7%
TOTAL	\$	132,000	\$	76,101	57.7%	\$	130,500	\$	76,652	58.7%	\$	(552)	-0.7%
	-					_		-					
STUDENT ACTIVITIES													
Salaries & Wages													
Professional	\$	5,000	\$	54,167	1083.3%	\$	135,000	\$	1,080	0.8%	\$	53,087	4915.5%
Classified Hourly		400,000		226,985	56.7%		535,000		177,078	33.1%		49,907	28.2%
Total Salaries & Wages	\$	405,000	\$	281,153	69.4%	\$	670,000	\$	178,158	26.6%	\$	102,995	57.8%
Staff Benefits	\$	200,000	\$	105,967	53.0%	\$	300,000	\$	74,995	25.0%	Ş	30,972	41.3%
Professional Services		5,000		69,735	1394.7%		70,000		1,050	1.5%		68,685	6541.4%
Operating Services		739,000		264,627	35.8%		260,000		152,481	58.6%		112,147	73.5%
Travel		50,000		8,327	16.7%		20,000		5,888	29.4%		2,440	41.4%
Furniture & Equipment Items for Resale		1,000,000		-	0.0% 0.0%		580,000		-	0.0% 0.0%		-	0.0% 0.0%
TOTAL	\$	2,399,000	\$	729,809	30.4%	\$	1,900,000	\$	412,572	21.7%	\$	317,238	76.9%
TOTAL	7	2,333,000		723,003	30.470	7	1,500,000	7	412,372	21.770	7	317,230	70.570
OTHER AUXILIARY ENTERPRISES													
Salaries & Wages													
Professional	\$	250,000	\$	120,103	48.0%	\$	135,000	\$	81,813	60.6%	\$	38,290	46.8%
Adjunct Faculty	*	300,000	*	133,129	44.4%	*	325,000	,	122,928	37.8%	7	10,201	8.3%
Classified Hourly		200,000		71,264	35.6%		300,000		72,781	24.3%		(1,517)	-2.1%
Total Salaries & Wages	\$	750,000	\$	324,495	43.3%	\$	760,000	\$	277,521	36.5%	\$	46,974	16.9%
_													
Staff Benefits	\$	150,000	\$	72,763	48.5%	\$	140,000	\$	58,732	42.0%	\$	14,031	23.9%
Professional Services		990,000		627,017	63.3%		600,000		673,062	112.2%		(46,045)	-6.8%
Operating Services		6,127,500		871,499	14.2%		2,495,000		826,964	33.1%		44,535	5.4%
Travel		50,000		19,690	39.4%		65,000		16,467	25.3%		3,223	19.6%
Utilities		800,000		389,023	48.6%		800,000		349,330	43.7%		39,694	11.4%
Scholarship & Refunds		2,500		2,384	95.4%		43,000		940	2.2%		1,444	153.6%
Bond Principal and Expense		-		76,101	0.0%		1,120,500		76,652	6.8%		(552)	-0.7%
Furniture & Equipment		-		656	0.0%		1,600,000		10,369	0.6%		(9,713)	-93.7%
Items for Resale	_	-	_	-	0.0%	_		_	-	0.0%	_	-	0.0%
TOTAL	\$	8,870,000	\$	2,383,627	26.9%	\$	7,623,500	\$	2,290,037	30.0%	\$	93,590	4.1%
CARITAL													
CAPITAL Construction State (205)	_	3 600 000	Ļ	722 266	20.20/	,	2 110 400	,	CC1 22C	24.207	,	72.046	40.007
Construction - State (295)	\$	2,600,000	\$	733,266	28.2%	\$	3,116,400	\$	661,220	21.2%	Þ	72,046 (999,425)	10.9%
Construction - Non State (483) TOTAL	\$	2,000,000 4,600,000	\$	49,364 782,630	2.5% 17.0%	\$	7,500,000 10,616,400	\$	1,048,789 1,710,009	14.0%	\$	(999,425)	<u>-95.3%</u> -54.2%
	<u> </u>	.,000,000	<u> </u>	. 52,650	27.070	7	20,020,400	7	1,. 10,003	10.170	7	(327,373)	37.2/0



Facilities and Safety Committee Projects Dashboard

January 2024

0

 \propto

U

4

V \cup

NE Electrical Upgrade Estimated Completion: June 2025 Budget: \$3,200,000



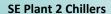


C4C Dedicated Chiller

Budget: \$200,000

Estimated Completion: Oct 2024





WC Breezeway HVAC

Estimated Completion: Mar 2024









ш

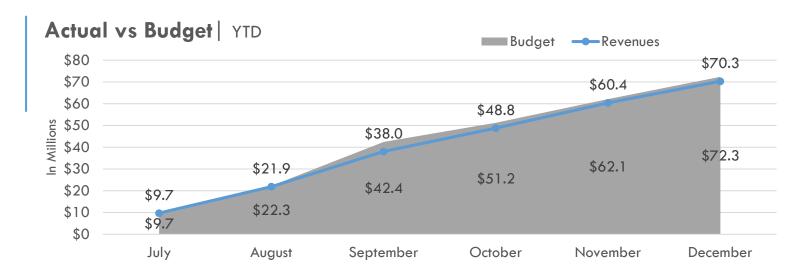
ш

 \triangleleft

S

MC and WC Nursing & Health **Sciences remodel** Estimated Completion: Dec 2024 Budget: \$4,500,000 **MC Admissions Remodel Estimated Completion: TBD** Budget: \$900,000 **NEC Chemistry Lab Remodel Estimated Completion: TBD** Budget: TBD

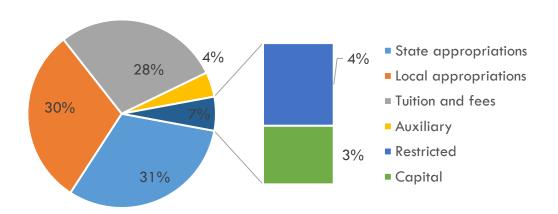
REVENUE DASHBOARD DECEMBER 2023



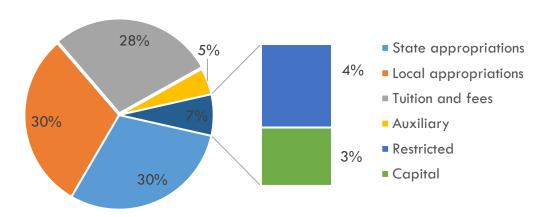
Revenues | Monthly Activity

	<u>Actual</u>	Βι	udget	<u>Var</u>	iance
Revenues					
E&G	\$9.4	\$	9.4		\$ -
Auxiliary	0.3		0.5		(0.2)
Restricted	0.2		0.2		-
Capital	0.1		0.1		_
	\$ 10.0	\$	10.2	\$	(0.2)

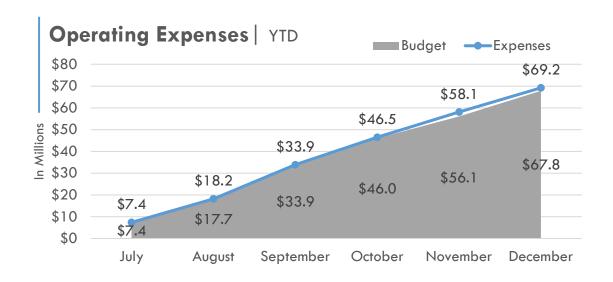
YTD Revenues by Type

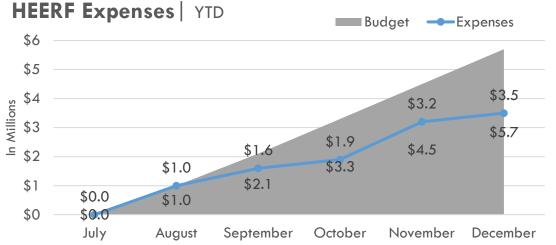


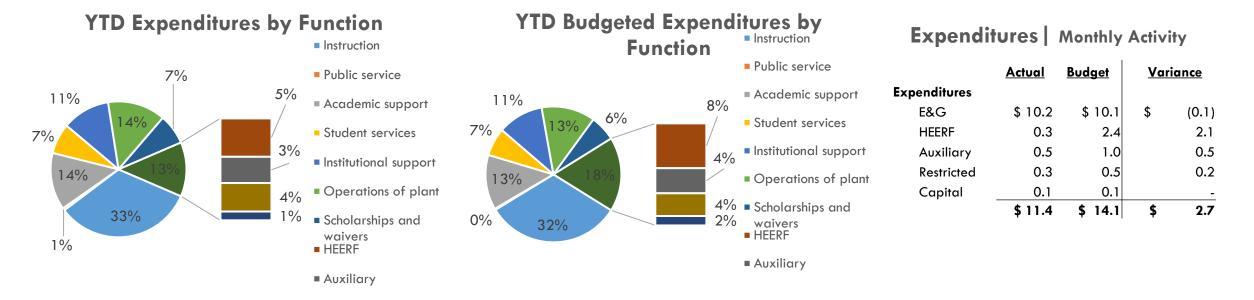
YTD Budgeted Revenues by Type



EXPENSE DASHBOARD DECEMBER 2023







CASH MANAGEMENT & AR DASHBOARD DECEMBER 2023



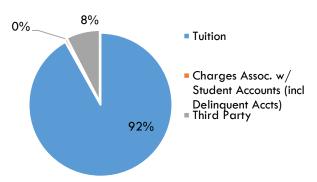
CASH BALANCE

	\$ 55,571,125
Payroll (789)	\$ <u>2,623,438</u>
Local	\$ 33,856,662
Temporary Holding (750)	\$ 707,212
Auxiliary (706)	\$ 4,923,712
ARPA Grant (497)	\$ 1,131,669
COVID Funds (490)	\$ 6 , 176 , 410
Construction (483 & 475)	\$ 1,486,228
Restricted (430)	\$ 899,276
Construction (295)	\$ 1,400,994
E&G (290)	\$ 2,365,527

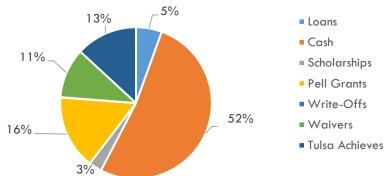
Cash Forecast 12/31/2023 \$51,500,000

Local Forecast 12/31/2023 \$32,000,000

Fall 2023 Student Charges by Type



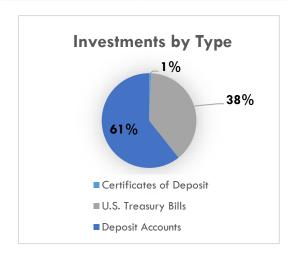
Fall 2023 Payments by Type



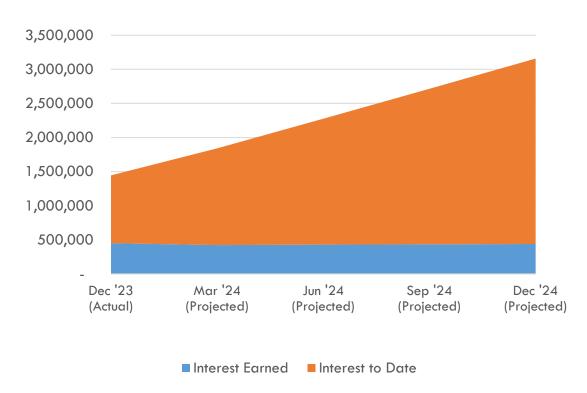
INVESTMENT STRATEGY DECEMBER 2023

Financial Institution	Trade Date	Settled Date	Maturity Date	Amount	Interest at Maturity
Certificates of Dep	osit:				
Iowa State Bank	11/2018	11/2018	05/2025	\$245,000	\$19,698
U.S. Treasury Bills	<u>:</u>				
BOKF	12/2023	12/2023	03/2024	\$13,062,002	\$162,998

Financial Institution	Ending Monthly Balance	Interest Rate	Estimated Quarterly Interest
Deposit Accounts:			
Regent Bank	\$9,037,282	5.05%	\$114,101
Regent ICS	\$11,492,408	5.05%	\$156,804



INTEREST (ASSUMED 5%)



HIGHER EDUCATION EMERGENCY RELIEF FUND - LOST REVENUE SPENDING

Campus Wide Air Handlers



NEC SSC Entry



MC Philips Elevator



Campus Wide Window Replacement



Campus Wide Door Controls



NEC Electrical Upgrade



Health Sciences Buildout Architect Fees



Other Classroom Upgrades



Campus Wide Cameras



SEC Plant Chillers



WC Breezeway HVAC



NEC Fab Lab



Risk Management Initiatives



Fire Panels



Metro Heat Exchangers



WC SSC Sidewalks



TCC Receives \$3.7 million Federal Grant

Tulsa Community College received a grant from the U.S. Department of Education's Postsecondary Student Success Grant (PSSG) program worth \$3,717,502 to redesign its First Year Experience course. The four-year grant is part of \$93 million awarded to 20 colleges and universities to support research and development at Historically Black Colleges, Tribally Controlled Colleges, and Universities and Minority-Serving Institutions, to improve completion rates for underserved students. TCC is the only Oklahoma institution receiving one of these grants.

Students Celebrate Academic Achievement at Fall 2023 Commencement

TCC students gathered with family and friends at the Reynolds Center in December for Fall 2023 Commencement. This Fall, 822 students graduated and earned a total of 916 degrees. Keynote speaker Allison Anthony, president and CEO of Tulsa Area United Way, congratulated the new grads in attendance and spoke about the power of community involvement.



TCC Enters Partnership with Norman Public Schools

Featured by KTUL, KOKH, KFOR, KOCO, KGOU, *The Norman Transcript, Enid News and Eagle, OU Daily* TCC has partnered with Norman Public Schools to offer high school students the opportunity to enroll in TCC's Dual Credit Programs. The program will be all virtual for NPS students and will utilize mostly open-source curriculum, with little to no cost for books. NPS contacted TCC to propose the partnership based on TCC's experience in delivering degrees to high school students.

OSRHE Chancellor Urges Early College Programs

Featured by The Oklahoman

OSRHE Chancellor Allison Garrett said high school students who participate in Early College High School programs perform better on state assessments and are more likely to enroll in college and earn a degree. *The Oklahoman* noted TCC's numerous high school partnerships as examples of schools that provide dual credit opportunities.



Cyber Skills Center Graduates Second Cohort Featured by KOKH

The Cyber Skills Center graduated its second cohort in January. Thirty-six graduates received their certificates for Cybersecurity or Data Analytics and showcased their final projects during Demo Day, an interactive networking event to introduce graduates to industry professionals so they can receive valuable feedback and career insights.

TCC & OU Polytechnic Institute Complete Transfer Map for Cybersecurity

Featured by FOX23

TCC and the OU Polytechnic Institute (OUPI) have successfully completed a class-by-class guide—or transfer map—to complete a bachelor's degree in cybersecurity. The guide details the classes a student must take in the associate of science in Computer Information Systems program at TCC and the classes they will then take to complete a bachelor's degree at OUPI in Cybersecurity.



Chief Strategy Officer Listed in Top 50 Women Leaders of Oklahoma

TCC Chief Strategy Officer Dr. Lindsay White was announced as one of the Top 50 Women Leaders of Oklahoma for 2023 by Women We Admire. The leaders on this year's list were chosen through a thorough analysis of hundreds of nominations, considering their accomplished professional milestones, demonstrated domain expertise, and career longevity.

TCC Transfer Student Featured in Ivy League School Newspaper

Featured in The Daily Princetonian

Princeton's student newspaper spoke with Sam Lee Regan, a TCC student who transferred to the Ivy League school, about his transfer experience in Fall 2023, five years after the school's transfer program geared toward students from first-generation, lower-income, community college, and military backgrounds was reinstated. Regan was one of 33 new transfer students enrolled in Fall 2023 and spoke about the struggle transfer students have in affording Princeton merchandise.





Signature Symphony Dazzles Audience at 'Christmas in Tulsa'

Featured by KOTV, KTUL, KRMG, Tulsa World

Signature Symphony's "Christmas in Tulsa" concert featured the Tulsa Opera Signature Chorale and 2023 Tulsa Sings! winner Andrea Bar, plus a visit from Santa Claus and a hats, mittens, and scarves drive with Family and Children's Services. Nearly 2,000 were in attendance over two nights to hear classic Christmas songs and music from "Home Alone" and "The Polar Express".



TCC Regents in the News

Regent Lawhorn Retires After Impressive 25-Year Career

After a 25-year career in finance and executive leadership, Caron Lawhorn retired as the CFO for ONE Gas, Inc. at the end of December. CEO Robert S. McAnnally thanked Lawhorn for her tireless dedication, sound judgment, and steadfast leadership.





Regent Jezek Takes Helm at Tulsa Regional Chamber Featured by TulsaPeople

TCC Regent, alumni, and 2024 Tulsa Regional Chamber Chair Jennifer Jezek was featured by TulsaPeople Magazine in its January issue where she talked about her focus for the Chamber in 2024 and about what makes TCC a special place to her. Jezek will be inaugurated as the 2024 Tulsa Regional Chamber chair at the end of January.

Regent Mitchell Calls Attention to Increased Need for Resources Featured by KOTV, KWTV

TCC Regent Wes Mitchell, executive director of 211 Eastern Oklahoma, was featured by News on 6 about how 211 helps people in need find resources and connect with organizations that can help them. 211 usually sees an uptick in needs around the holidays and Mitchell said people are typically connected to a needed resource in less than 24 hours.



TCC Students & Alumni in the News

TCC Grads Sworn into Owasso Police Department

Featured in Tulsa World

The Owasso Police Department added five new officers in December, including TCC graduates Daniel Brockup and Keith Schario. Brockup earned a degree in Psychology, and Schario earned a degree in Criminal Justice in 2021.

Alumni Talks Recruiting Strategies on National Engineering Podcast

Featured in The Engineering Career Coach Podcast

TCC graduate Jen Hubbard, recruiter and talent acquisition at Wallace Design Collective, talks about recruiting strategies for modern engineering firms and adaptability in considering changes in the job market in a podcast from the Engineering Management Institute.



Nursing Student Speaks About Experience at Library High School Program

Featured in Tulsa World

TCC student Jasmine Edmundson, a 29-year-old mother of six, spoke about her experience as one of the first people to obtain her high school diploma from the Tulsa City-County Library (TCCL) Excel High School, an online, self-paced program that helps admitted applicants earn their high school diplomas for free. Edmundson is now enrolled in TCC's nursing program.



MARKETING & COMMUNICATION

Tulsa Community College

Laurie Tilley
Director of Marketing & Communications

ABOUT THE TEAM

- » Ten strong
- » We work for the entire college (Lots of clients)

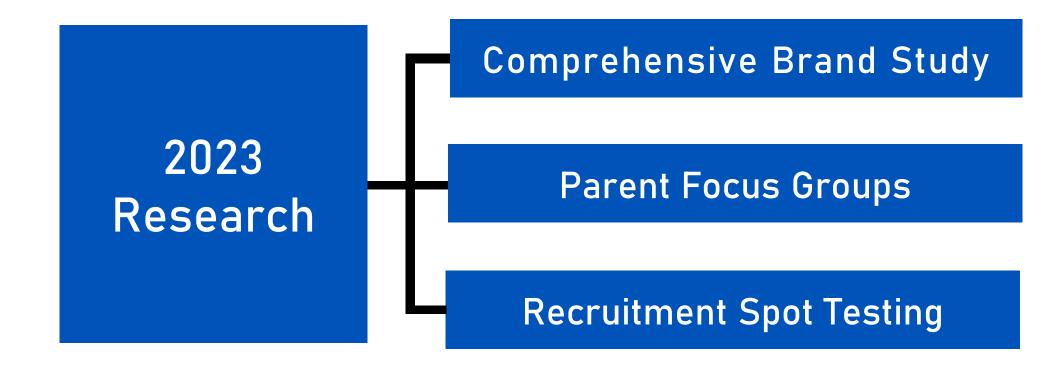


» Includes strategy, media relations, event planning, web management, internal communications, project management plus creative concepting, copywriting and art direction/production.



STRATEGY DRIVEN

Marketing is a balance of art and science – But we are data driven

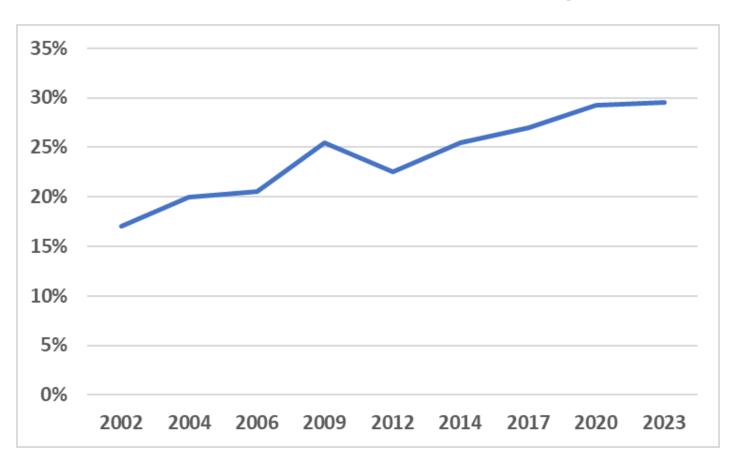




TCC's BRAND HEALTH IS STRONG (Cont.)

Brand Index

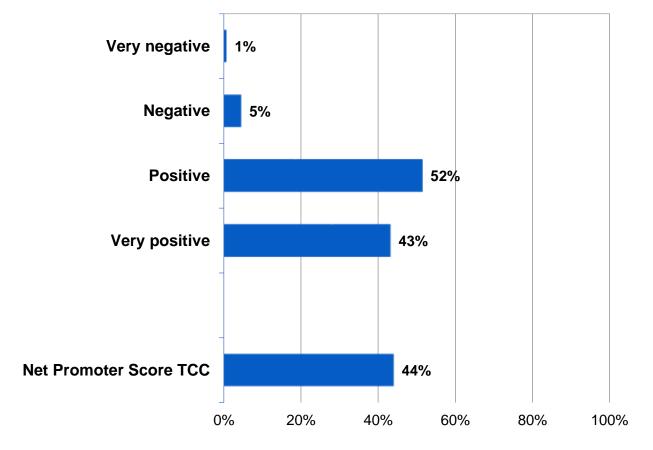
General Public First-To-Mind Awareness and Prospect Interest in Attending





CURRENT STUDENTS ARE HAPPY STUDENTS

Current Opinion of Tulsa Community College



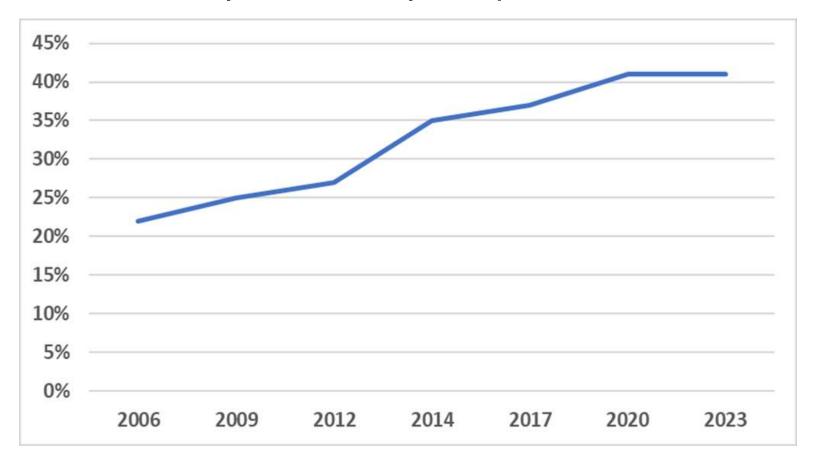




TCC RANKS HIGH IN INTEREST AMONG HS STUDENTS

High Interest in Attending TCC

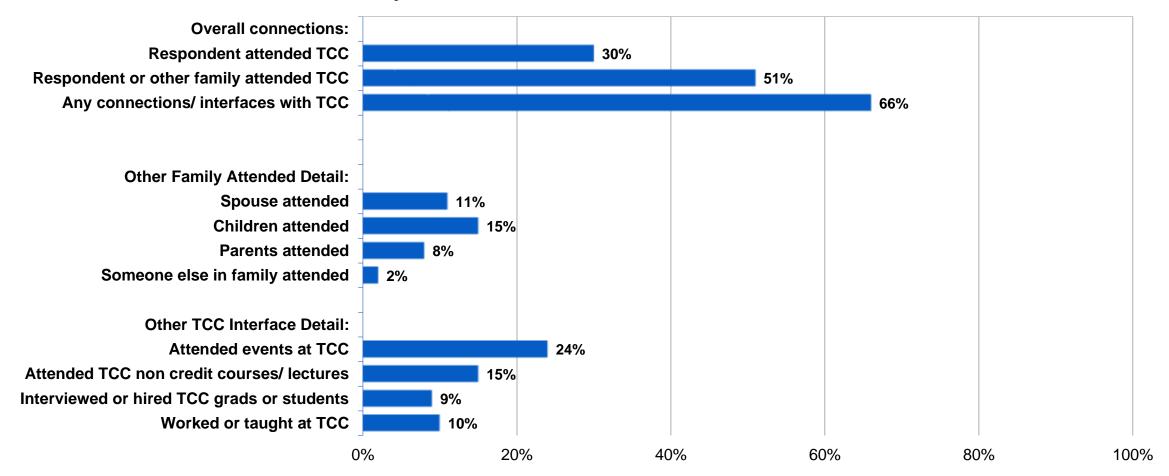
High School Students: By Cross Study Comparison





SEVEN OUT OF TEN HAVE HAD AN ENCOUNTER WITH TCC

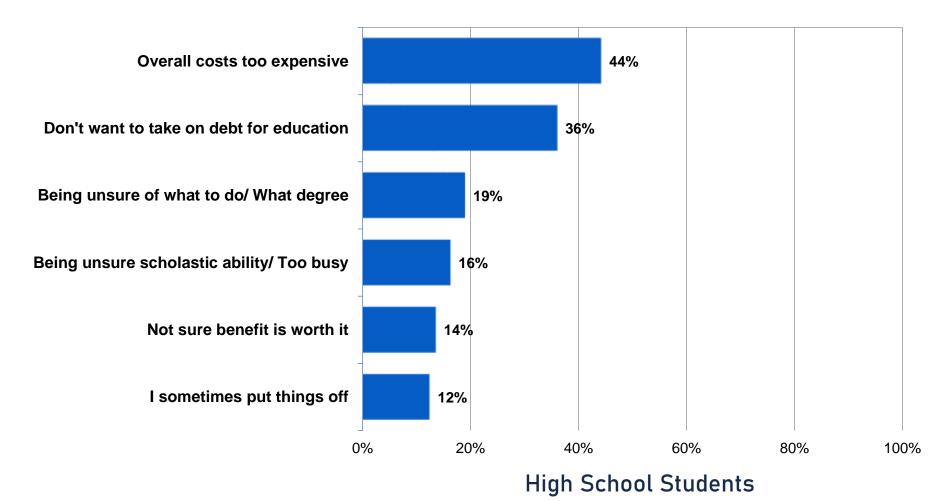
Degree of Community Interface with TCC General Public Survey





CONCERN ABOUT COLLEGE COST IS HIGH

Very Important Barriers to Obtaining a Degree





AUDIENCES



Current Students



Parents



Prospective Students



External Stakeholders
Board of Regents, Media, General Public



Adult Learners



Internal Stakeholders
Faculty and Staff



Media tactics are selected based on audience



COMMUNICATIONS ELEMENTS

- » Digital Ads
- » Paid Social
- » Traditional TV & Radio
- **»** OTT
- » Digital Outdoor
- » Literature 3 languages
- » Environmental Tactics
- » Sponsorship
- » Print








LARGEST SINGLE AUDIENCE:

Gen Z - 70+%



REACHING GEN Z:

- » Twitch
- Targeted Postcards
- » Wrapped Vehicles
- » BLU (chat bot)
- Official Sponsor of TPS Graduation
- » Woodland Hills Mall
- » Social Media



TULSA COMMUNITY COLLEGE