

# Tulsa Community College Regular Meeting of the Board of Regents

#### **MINUTES**

The regular meeting of the Board of Regents of Tulsa Community College was held on **February 16, 2023 at 2:30 p.m. at Northeast Campus**.

Board Members Present: Mitch Adwon, James Beavers, Paul Cornell, Caron

Lawhorn, Jennifer Jezek and Wesley Mitchell

Board Members Absent: Samuel Combs

Others Present: President Goodson

Executive Assistant for the Board

College Administrators College Legal Counsel

Faculty and Staff

#### CALL TO ORDER

Chair Lawhorn called the meeting to order at 2:35 p.m.

President Goodson confirmed compliance with the Open Meetings Act.

#### ROLL CALL

The assistant called the roll and the meeting proceeded with a quorum.

#### APPROVAL OF THE MINUTES

A **motion** was made by Regent Beavers and seconded by Regent Mitchell to approve the minutes for the regular meeting of the Tulsa Community College Board of Regents held on Thursday, January 19, 2023 as presented. The Chair called for a vote. **Motion carried by voice vote**.

#### **CARRYOVER ITEMS**

There were no carryover items.

#### PERSONNEL REPORT

Presented by President Goodson

#### 1. Introductions of Recently Appointed Staff

President Goodson introduced recently appointed staff:

- Lexi Stuckey, Assistant Professor of English Communications
- James Murray, Assistant General Counsel

#### 2. Consent Agenda

The personnel consent agenda was submitted for approval.

- Appointments of full-time faculty and full-time professional staff at a pay grade 18 and above made since the last meeting of the Board of Regents of Tulsa Community College.
- Retirements of full-time faculty and full-time professional staff submitted since the last meeting of the Board of Regents of Tulsa Community College.
- Separations including resignations, terminations, deaths, and transition to disability status of full-time faculty and professional employees submitted since the last meeting of the Board of Regents of Tulsa Community College.

A motion was made by Regent Beavers and seconded by Regent Adwon to approve the personnel consent agenda. The Chair called for a vote. Motion carried by voice vote.

(Attachment: Consent Agenda)

#### **FACILITIES & SAFETY COMMITTEE REPORT**

Presented by Regent Adwon

#### 1. Overview of Committee Meeting Topics

Regent Adwon asked Michael Siftar, Associate Vice President of Administration and CTO, to apprise the board of meeting topics discussed in the February committee meeting.

#### • Conference Center Sale Update

The Conference Center sale has been finalized with the transfer of the deed and receipt of funds. TCC has entered into a one-year lease with Grand Mental Health for floors three and four, which currently houses about 90 TCC employees.

#### • Long-term Facilities Planning Update

The second phase of the 10-year Facilities Plan has been initiated with The DLR Group and GH2. Deliverables will include conceptual floorplans and renderings for each floor of the Metro Campus Academic Building along with the Student Union. Considerations will include learnings from Phase 1 such as the need for expanded active and technology-rich classrooms, multi-purpose workspaces that can be conducive for online learning, and a focus on creating density and vibrancy. A similar study will be undertaken at the Education Outreach Center with conversations regarding future expansion and overall mission to be included. This phase is expected to conclude in May 2023.

#### • Major Projects Update

Of the three restroom groups under construction under the scope of the Northeast Campus Student Success Center, one is nearing completion, one is half-way done and one will be taken offline for demolition as soon as the first set has reopened. Work on the exterior Academic Building entryway is expected to start around Spring Break.

Specific exterior doors at the Metro Campus are expected to be enabled for card access control in early March. New interior doors are being constructed in the Student Union to ensure public access to the bookstore and the YMCA managed fitness center can continue once campus entrances are secured.

#### Facilities Dashboard Update

Mr. Siftar briefly highlighted projects listed on the Major Projects Dashboard.

(Handout: Major Projects Dashboard)

Regents Cornell and Jezek arrived during the Facilities and Safety Committee report.

#### COMMUNITY RELATIONS COMMITTEE REPORT

Presented by Regent Cornell

#### 1. Overview of Committee Meeting Topics

Regent Cornell apprised the board of meeting topics discussed in the February committee meeting.

- Around 300 bills being watched with a few potentially impactful to TCC.
- The Foundation sent donor boxes to all donors for the Campaign to Completion as a thank you.
- The President's Society is actively recruiting new members for 2023.

President Goodson gave an update on Higher Ed Day at the Capitol.

- President Goodson and most regents were able to attend.
- Also in attendance were students and members of the President's Leadership Institute.

# ACADEMIC AFFAIRS AND STUDENT SUCCESS AND EQUITY COMMITTEE REPORT

Presented by Regent Jezek

#### 1. Overview of Committee Meeting Topics

Regent Jezek asked Mr. Matt Mounger, Curriculum Compliance Administrator, to apprise the Board on meeting topics discussed at the February committee meeting.

- Academic Advising Update
  - Discussed benefits of caseload, outreach, and relationship building with students and faculty, as well as early alerts, outreach campaigns, and problem-solving strategies.
  - Advisors work with multiple areas in the college on their caseloads.
     Caseloads are around 1 to 325 (versus 1 to 1,000 a few years ago).

#### 2. Faculty Sabbatical Overview

Presented by Dr. Sylvia Muse and Dr. Kristen Marangoni, Associate Professors of English

Dr. Angela Sivadon introduced Dr. Muse and Dr. Marangoni who presented an overview of their work on "Teaching Race-Related Tulsa History, the 1921 Tulsa Race Massacre and Historic Greenwood."

Dr. Sivadon stated that in 2019 TCC was involved in the 1921 race massacre centennial commemoration. One product from that involvement was the "Mapping Greenwood" project, a collaboration of service learning students across various courses in the college. Dr. Muse and Dr. Marangoni completed a sabbatical assignment in the fall to continue the work by teaming with the John Hope Franklin Center for Reconciliation to develop and update a curriculum resource website.

TCC has an extensive history with the John Hope Franklin Center for Reconciliation. Part of the focus of the sabbatical was to continue that community relationship. Dr. Muse and Marangoni surveyed educators which revealed that educators were spending a lot of time researching and would benefit from a single website for their resources. Dr. Muse and Marangoni developed, updated, and included already available resources to the site, featured TCC students mapping Greenwood, developed curriculum to support it, developed age-appropriate discussion and reflection prompts, developed field trip lesson plans, assisted with the website redesign, and developed agreements for ongoing service learning for TCC students to partner with the center. The website is expected to go live in March 2023.

#### FINANCE, RISK AND AUDIT COMMITTEE REPORT

Presented by Regent Beavers

#### 1. Purchase Item Agreements over \$50,000

#### 1.1 Computer Services

Authorization was requested to renew an agreement with <u>True Digital Security</u>, <u>Inc.</u> (dba CISO Global in Scottsdale, <u>AZ</u>) in the amount of \$81,362 to provide network security and training services. As a service, this purchase is not subject to competitive bidding, but is purchased under Oklahoma State Regents for Higher Education (OSRHE) OneNet contract C2020-3. The purchase will be funded from general budget.

A **motion** was made by the Finance, Risk & Audit Committee to approve the agreement for computer services. No second was needed. The Chair called for a vote. **Motion carried unanimously by voice vote.** 

#### 2. Monthly Financial Report

Presented by Mark McMullen, Chief Financial Officer

#### 2.1 Financial Statements for January 2023

- Revenue dashboard: on target with operating revenues and tracking very close to prior year. HEERF revenues a little behind pending the last drawdown. The spike on the graph for HEERF is related to lost revenue calculation that was approved ahead of time.
- Expense dashboard: on target with operating expenses and tracking very close to prior year. HEERF expenses on target. Projects in cue.
- Cash management dashboard: cash is very strong. Added an investment section to the dashboard. Any interest revenue earned will be used on strategic priorities taking restrictions into consideration.
- HEERF dashboards: bulk of funds remaining to be paid are related to safety and security and classroom / deferred maintenance upgrades.

The Finance, Risk & Audit Committee recommended approval of the monthly financial report for January 2023 be approved as presented in the attachment.

A motion was made by the Finance, Risk & Audit Committee to approve the monthly financials. No second was needed. The Chair called for a vote. Motion carried unanimously by voice vote.

(Attachment: Financials for January 2023) (Handout: Financial Dashboard)

#### **NEW BUSINESS**

[Pursuant to Title 25 Oklahoma Statutes, Section 311(A)(9), "...any matter not known about or which could not have been reasonably foreseen prior to the time of posting." 24 hours prior to meeting]

There was none.

#### PERSONS WHO DESIRE TO COME BEFORE THE BOARD

Any person who desires to come before the Board shall notify the Tulsa Community College President's Office or designee in writing or electronically at least twenty-four (24) hours before the meeting begins. The notification must explain the nature and subject matter of their remarks and the corresponding agenda item. All persons shall be limited to a presentation of not more than two minutes.

There were none.

#### PRESIDENT'S REPORT

Presented by President Goodson and Nicole Burgin, Media Relations Manager

#### 1. Overview of President's Highlights

Ms. Burgin highlighted the following taken from the President's Highlights.

- TCC Student Lands Dream Internship
  - Ms. Burgin introduced TCC student Kyle Shay, a professional pilot major who was selected to attend the next NASA Space X launch in Florida, a weeklong student internship.
- TCC Students Meet with U.S. Labor Secretary
- TCC Nursing Program Class Reaches Largest Enrollment; Multiyear Expansion

#### 2. Comments on Previous Agenda Items

President Goodson mentioned several noteworthy topics.

- Editorial: TCC Setting Records that Will Help Oklahoma's Workforce by Expanding College Access
- TCC Selected for Cyber Skills for All Initiative; Receives \$20K Grant

President Goodson asked Dr. Lindsay White, Chief Strategy Officer, to speak about next steps for the workforce development initiative TCC was selected for led by Aspen Institute.

- The "Unlocking Opportunity" initiative is about post-secondary outcomes. TCC will begin by analyzing the data.
- Teams will attend the national convenings with the national experts. A coach was selected for TCC, Dr. Martha Ellis.
- Setting goals based on the data.
- Reviewing our portfolio of programs and whether our programs help students reach family-sustaining wages.

(Handout: President's Highlights)

# **EXECUTIVE SESSION**

[Proposed vote to go into executive session Pursuant to Title 25 Oklahoma Statutes, Section 307(B)(4), for confidential communications between a public body and its attorneys concerning pending litigation, investigations, claims or actions.]

A motion to recess and to enter executive session was made by Regent Beavers and seconded by Regent Jezek. The Chair called for a vote. Motion carried unanimously by voice vote.

1. Confidential Report by College Legal Counsel Concerning Pending Litigation, Investigations and Claims or Actions.

The Board convened a confidential Executive Session. No action was taken.

A motion to adjourn executive session was made by Regent Beavers and seconded by Regent Adwon. The Chair called for a vote. Motion carried unanimously by voice vote.

#### ADJOURNMENT

The next meeting of the Tulsa Community College Board of Regents will be held on Thursday, April 20, 2023 at 8:30 a.m. at West Campus, 7505 West 41st Street South, Tulsa, OK, Student Success Center, Building 1, Boardroom IC-213 The meeting adjourned at 4:22 p.m.

Respectfully submitted,

Leigh B. Goodson President & CEO

ATTEST:

Mitch Adwon, Secretary

**Board of Regents** 

Caron Lawhorn, Chair

Board of Regents

#### ADDENDUM FOR PERSONNEL CONSENT ITEMS:

Items listed under Personnel Consent Items will be approved by one motion without discussion. If discussion on an item is desired, the item will be removed from the "Consent Agenda" and considered separately at the request of a Board member.

#### **APPOINTMENT:**

Katie Sawicki, Director Development & Operations External Affairs Southeast Campus March 1, 2023

Katie has earned both her Master of Science in Educational Leadership and College Student Development from Oklahoma State University. Katie also earned her Bachelor of Arts in Visual & Performing Arts: Painting and Drawing. Katie has over nine years of Higher Education and Plan Development and Execution.

Allen Sitter, Senior Application Developer Information Technology Services Metro Campus January 1, 2023

Allen has earned his Bachelor of Technology from Oklahoma State University Institute of Technology. Allen has been with Tulsa Community College since 2016. Allen has been promoted from Application Developer to Senior Application Developer.

Charles Stimac, Senior Application Developer Information Technology Services Metro Campus January 1, 2023

Charles has earned his Associate of Science in Electrical Engineering and Computer Information Systems. Charles has been with Tulsa Community College since 2015. Charles has been promoted from Application Developer to Senior Application Developer.

#### **RETIREMENT:**

Gary Wescott, Associate Professor & Air Traffic Control Coordinator Science & Aeronautics Northeast Campus February 28, 2023

Salary: \$89,000

Salary: \$89,332.80

Salary: \$89,332.80

#### **SEPARATION:**

Emily Tichenor, Director University Transfer Academic Affairs Northeast Campus January 27, 2023

#### TULSA COMMUNITY COLLEGE

FINANCIAL REPORT

MONTH ENDING JANUARY 31, 2023

#### TULSA COMMUNITY COLLEGE STATEMENT OF REVENUE AND EXPENDITURES COMPARISON FOR THE PERIOD ENDING JANUARY 31, 2023 AND JANUARY 31, 2022

JANUARY FY23

JANUARY FY22

		JANUA	ARY FY23			JANUARY FY22			Percen			
	Dudast	v		Percent of		Dudast		/	Percent of		ć Channa	
Devenue	Budget	Y6	ear to date	Budget		Budget		ear to date	Budget		\$ Change	Change
Revenue												
Education & General	ć 22.057.050	4	24 050 000	62.00/	,	24 022 400	,	10.042.016	64.20/	4	4 400 003	F 60/
State Appropriations	\$ 32,957,050	\$	21,050,899	63.9%	\$	31,022,199	\$	19,942,016	64.3%	\$	1,108,883	5.6%
Revolving Fund	1,936,906		2,074,016	107.1%		2,939,191		1,749,140	59.5%		324,876	18.6%
Resident Tuition	28,598,786		18,442,211	64.5%		28,016,104		18,396,911	65.7%		45,300	0.2%
Non-Resident Tuition	2,343,890		1,326,303	56.6%		2,206,417		1,429,910	64.8%		(103,607)	-7.2%
Student Fees	7,130,931		4,121,332	57.8%		7,531,057		4,415,851	58.6%		(294,519)	-6.7%
Local Appropriations	48,000,000	_	23,100,000	48.1%	_	47,025,000	ć	22,800,000	48.5%	<u>,</u>	300,000	1.3%
Total	\$ 120,967,563	\$	70,114,761	58.0%	\$	118,739,968	\$	68,733,828	57.9%	\$	1,380,933	2.0%
HEEDE												
HEERF	4 500 000		4 500 245	100 50/		40 500 000		10 124 500	E 4 70/		(0.646.245)	05.40/
Federal Student Grants - HEERF II&III	1,500,000		1,508,245	100.5%		18,500,000		10,124,590	54.7%		(8,616,345)	-85.1%
Federal Institutional Aid - HEERF II&III	28,500,000	_	11,451,658	40.2%	_	31,000,000	ć	10,617,962	34.3%	<u>,</u>	833,695	7.9%
Total	\$ 30,000,000	\$	12,959,903	43.2%	\$	49,500,000	\$	20,742,552	41.9%	\$	(7,782,650)	-37.5%
Auxiliary Enterprises		_			_		_			_	(222.222)	(0.00)
Campus Store	\$ 525,000	\$	109,878	20.9%	\$	400,000	\$	390,844	97.7%	\$	(280,966)	(0.72)
Student Activities	1,900,000		1,379,071	72.6%		2,000,000		1,309,740	65.5%		69,331	5.3%
Other Auxiliary Enterprises	3,500,000		2,130,804	60.9%		4,000,000		2,140,407	53.5%	_	(9,603)	-0.4%
Total	\$ 5,925,000	\$	3,619,753	61.1%	\$	6,400,000	\$	3,840,991	60.0%	\$	(221,238)	-5.8%
Restricted												
Institutional Grants	\$ 4,185,000	\$	2,092,382	50.0%	\$	4,125,000	\$	2,076,047	50.3%	\$	16,334	0.8%
State Student Grants	4,456,979		1,468,332	32.9%		4,020,320		1,422,848	35.4%		45,484	3.2%
Total	\$ 8,641,979	\$	3,560,714	41.2%	\$	8,145,320	\$	3,498,895	43.0%	\$	61,819	1.8%
Capital												
Construction - State (295)	\$ 3,116,400	\$	1,716,400	55.1%	\$	2,000,000	\$	1,716,400	85.8%	\$	-	0.0%
Construction - Non State (483)	7,500,000		139,662	1.9%		3,000,000		2,127,376	70.9%		(1,987,714)	-93.4%
Total	\$ 10,616,400	\$	1,856,062	17.5%	\$	5,000,000	\$	3,843,776	76.9%	\$	(1,987,714)	-51.7%
TOTAL REVENUE	\$ 176,150,942	\$	92,111,193	52.3%	\$	187,785,288	\$	100,660,043	53.6%	\$	(8,548,851)	-8.5%
Expenditures												
Education & General												
Instruction	\$ 50,516,742	\$	23,986,026	47.5%	\$	48,117,230	\$	23,818,162	49.5%	\$	167,864	0.7%
Public Service	982,076		397,216	40.4%		1,022,515		546,383	53.4%		(149,167)	-27.3%
Academic Support	18,732,346		9,404,338	50.2%		18,617,965		9,120,833	49.0%		283,505	3.1%
Student Services	11,121,621		5,372,438	48.3%		10,581,398		5,394,262	51.0%		(21,824)	-0.4%
Institutional Support	14,344,843		8,255,120	57.5%		14,254,489		8,317,623	58.4%		(62,503)	-0.8%
Operation/ Maintenance of Plant	17,789,214		10,346,198	58.2%		17,489,757		10,389,343	59.4%		(43,145)	-0.4%
Tuition Waivers	4,300,000		2,384,304	55.4%		4,600,000		2,173,373	47.2%		210,931	9.7%
Scholarships	5,300,000		2,293,503	43.3%		5,800,000		2,630,553	45.4%		(337,050)	-12.8%
Total	\$ 123,086,842	\$	62,439,143	50.7%	\$	120,483,353	\$	62,390,532	51.8%	\$	48,612	0.1%
						-,,						
HEERF												
Federal Student Grants - HEERF II&III	1,500,000		1,138,044	75.9%		18,500,000		_	0.0%		1,138,044	0%
Federal Institutional Aid - HEERF II&III	6,000,000		3,658,421	61.0%		31,000,000		9,586,790	30.9%		(5,928,369)	-61.8%
Federal Institutional Aid - Lost Revenue	22,500,000		3,699,973	16.4%		-		9,987,082	0%		(6,287,109)	-63.0%
Total	\$ 30,000,000	\$	8,496,438	28.3%	\$	49,500,000	\$	19,573,872	39.5%	\$	(11,077,434)	-56.6%
	<del>+ 55/555/555</del>		2,100,100			,,					(==/0.11/10.1/	
Auxiliary Enterprises												
Campus Store	\$ 130,500	\$	87,602	67.1%	\$	130,500	\$	87,088	66.7%	\$	514	0.6%
Student Activities	1,900,000	*	466,352	24.5%	-	3,000,000	•	792,348	26.4%	,	(325,997)	-41.1%
Other Auxiliary Enterprises	7,623,500		2,683,974	35.2%		7,938,500		3,073,588	38.7%		(389,614)	-12.7%
Total	\$ 9,654,000	\$	3,237,928	33.5%	\$	11,069,000	\$	3,953,024	35.7%	\$	(715,096)	-18.1%
	<del></del>		0,201,020								(-20,000)	
Restricted												
Institutional Grants	\$ 4,185,000	\$	2,354,952	56.3%	\$	4,125,000	\$	2,076,247	50.3%	\$	278,704	13.4%
State Student Grants	4,456,979	7	1,573,139	35.3%	7	4,020,320	Y	1,506,424	37.5%	Y	66,715	4.4%
Total	\$ 8,641,979	\$	3,928,091	45.5%	\$	8,145,320	\$	3,582,671	44.0%	\$	345,420	9.6%
	÷ 0,041,373	~	5,520,051	-3.370	<u>,</u>	5,175,520	<u> </u>	5,502,071	7-7.070	<u> </u>	3-13,-120	3.070
Capital												
Construction - State (295)	\$ 3,116,400	\$	1,200,223	38.5%	\$	2,000,000	\$	357,603	17.9%	\$	842,620	235.6%
Construction - State (293)  Construction - Non State (483)	7,500,000	ب	1,336,464	17.8%	ڔ	3,000,000	ب	1,609,152	53.6%	ڔ	(272,688.10)	-16.9%
Total	\$ 10,616,400	\$	2,536,687	23.9%	\$	5,000,000	\$	1,966,755	39.3%	\$	569,931	29.0%
iotai	7 10,010,400	٠	۷,330,007	23.7/0	ڔ	3,000,000	٠,	1,300,733	33.3/0	ب	303,331	23.0/0
TOTAL EXPENDITURES	\$ 181,999,221	\$	80,638,286	44.3%	\$	194,197,673	\$	91,466,854	47.1%	\$	(10,828,568)	-11.8%
	· -01,555,221	7	55,555,200	-7.570	<u> </u>		7	52, 100,004	77.170		(20,020,000)	11.0/0

#### TULSA COMMUNITY COLLEGE **EXPENDITURE SUMMARY BY CATEGORY** FOR THE PERIOD ENDING JANUARY 31, 2023 AND JANUARY 31, 2022 JANUARY FY23 JANUARY FY22

		JANUARY FY23			JANUARY FY22								
					Percent of					Percent of		4.01	
		Budget	<u>Y</u>	ear to date	Budget	_	Budget	<u>Y</u>	ear to date	Budget		\$ Change	Percent Change
EDUCATION AND GENERAL													
Salaries & Wages													
Faculty	\$	20,334,088	\$	9,677,924	47.6%	\$	19,432,417	\$	9,516,310	49.0%	\$	161,614	1.7%
Adjunct Faculty		11,000,000		5,439,495	49.4%		10,500,000		6,741,581	64.2%		(1,302,085)	-19.3%
Professional		13,180,480		7,225,502	54.8%		11,923,617		6,862,629	57.6%		362,873	5.3%
Classified Exempt		1,978,693		1,223,111	61.8%		3,801,000		1,189,271	31.3%		33,840	2.8%
Classified Hourly TOTAL	Ś	18,004,571 64,497,832	\$	8,499,510 32,065,543	47.2% 49.7%	\$	17,564,728 63,221,762	\$	8,454,308 32,764,098	48.1% 51.8%	\$	45,202 (698,556)	-2.1%
TOTAL	Ą	04,437,832	Ļ	32,003,343	43.770	ڔ	03,221,702	ڔ	32,704,038	31.070	ڔ	(038,330)	-2.1/0
Staff Benefits	\$	26,729,010	\$	13,766,620	51.5%	\$	24,333,149	\$	13,291,019	54.6%	\$	475,601	3.6%
Professional Services		2,634,000		1,454,088	55.2%		3,620,310		1,607,182	44.4%		(153,094)	-9.5%
Operating Services		16,037,800		8,234,899	51.3%		15,809,902		7,847,520	49.6%		387,379	4.9%
Travel		310,200		176,842	57.0%		544,843		89,821	16.5%		87,021	96.9%
Utilities		1,650,000		1,179,041	71.5%		1,500,000		930,774	62.1%		248,267	26.7%
Tuition Waivers		1,628,000		2,384,304	146.5%		4,600,000		2,173,373	47.2%		210,931	9.7%
Scholarships		4,300,000		2,293,502	53.3%		5,800,000		2,630,553	45.4%		(337,050)	-12.8%
Furniture & Equipment TOTAL	\$	5,300,000	\$	884,304 62,439,142	16.7% 50.7%	\$	1,053,387	\$	1,056,190	100.3% 51.8%	\$	(171,886)	-16.3% 0.1%
TOTAL	ې	123,086,842	ې	02,439,142	30.7%	ې	120,483,353	Ş	62,390,529	31.6%	ې	48,613	0.1%
HEERF													
Federal Student Grants - HEERF II&III	\$	1,500,000	\$	1,138,044	75.9%	\$	18,500,000	\$	10,133,988	54.8%	\$	(8,995,944)	-88.8%
Federal Institutional Aid - HEERF II&III	Ψ.	6,000,000	Ψ.	3,658,421	61.0%	~	31,000,000	Ψ.	9,439,884	30.5%	Ψ.	(5,781,463)	-61.2%
Federal Institutional Aid - Lost Revenue		22,500,000		3,699,974	16.4%		, , , <sub>-</sub>		-	0.0%		3,699,974	100.0%
TOTAL	\$	30,000,000	\$	8,496,439	28.3%	\$	49,500,000	\$	19,573,872	39.5%	\$	(11,077,433)	-56.6%
CAMPUS STORE													
Bond Principal and Expense		130,500		87,602	67.1%		130,500		87,088	66.7%		514	0.6%
TOTAL	\$	130,500	\$	87,602	67.1%	\$	130,500	\$	87,088	66.7%	\$	514	0.6%
CTUDENT ACTIVITIES													
STUDENT ACTIVITIES Salaries & Wages													
Professional	\$	135,000	\$	1,260	0.9%	\$	216,000	\$	41,038	19.0%	\$	(39,778)	-96.9%
Classified Hourly	Ψ.	535,000	Y	207,787	38.8%	7	850,000	Y	315,628	37.1%	Y	(107,842)	-34.2%
Total Salaries & Wages	\$	670,000	\$	209,047	31.2%	\$	1,066,000	\$	356,666	33.5%	\$	(147,619)	-41.4%
-													
Staff Benefits	\$	300,000	\$	88,695	29.6%	\$	445,000	\$	155,268	34.9%	\$	(66,572)	-42.9%
Professional Services		70,000		1,050	1.5%		116,000		65,000	56.0%		(63,950)	-98.4%
Operating Services		260,000		161,215	62.0%		410,000		196,086	47.8%		(34,871)	-17.8%
Travel		20,000		6,345	31.7%		38,000		80	0.2%		6,265	7830.8%
Furniture & Equipment Items for Resale		580,000		-	0.0% 0.0%		925,000		19,249	2.1% 0.0%		(19,249)	-100.0% 0.0%
TOTAL	\$	1,900,000	\$	466,352	24.5%	\$	3,000,000	\$	792,348	26.4%	\$	(325,997)	-41.1%
1017/12		1,500,000		400,332	24.570		3,000,000		732,340	20.470		(323,337)	41.170
OTHER AUXILIARY ENTERPRISES													
Salaries & Wages													
Professional	\$	135,000	\$	93,514	69.3%	\$	141,000	\$	140,791	99.9%	\$	(47,277)	-33.6%
Adjunct Faculty		325,000		133,775	41.2%		340,000		73,446	21.6%		60,329	82.1%
Classified Hourly		300,000		72,781	24.3%		312,000		37,807	12.1%		34,974	92.5%
Total Salaries & Wages	\$	760,000	\$	300,070	39.5%	\$	793,000	\$	252,045	31.8%	\$	48,026	19.1%
Staff Benefits	\$	140.000	۲.	60.042	50.0%	ė	142.000	\$	FC 240	39.7%	Ļ	12 504	24.40/
Professional Services	Þ	140,000 600,000	\$	69,943 848,713	141.5%	Ş	142,000 625,000	Ş	56,348 231,143	39.7%	Ş	13,594 617,570	24.1% 267.2%
Operating Services		2,495,000		953,389	38.2%		2,600,000		1,750,716	67.3%		(797,328)	-45.5%
Travel		65,000		19,759	30.4%		68,000		16,679	24.5%		3,081	18.5%
Utilities		800,000		393,013	49.1%		737,000		361,967	49.1%		31,046	8.6%
Scholarship & Refunds		43,000		1,115	2.6%		45,000		835	1.9%		280	33.5%
Bond Principal and Expense		1,120,500		87,602	7.8%		1,253,500		402,893	32.1%		(315,291)	-78.3%
Furniture & Equipment		1,600,000		10,369	0.6%		1,675,000		961	0.1%		9,408	979.1%
Items for Resale		-		-	0.0%		-		-	0.0%		-	0.0%
TOTAL	\$	7,623,500	\$	2,683,974	35.2%	\$	7,938,500	\$	3,073,588	38.7%	\$	(389,614)	-12.7%
CARITAL													
CAPITAL Construction State (205)	_	2 116 400	<u>,</u>	1 200 222	20.50/	4	2 000 000	_	257.002	47.00/	,	042.626	225 664
Construction - State (295) Construction - Non State (483)	\$	3,116,400	\$	1,200,223	38.5% 17.8%	\$	2,000,000 3,000,000	\$	357,603		\$	842,620	235.6%
TOTAL	\$	7,500,000 10,616,400	\$	1,336,464 2,536,687	17.8% 23.9%	\$	5,000,000	\$	1,609,152 1,966,755	53.6% 39.3%	\$	(272,688) 569,931	-16.9% 29.0%
.01/16	٠	10,010,400	7	2,330,007	23.3/0	ڔ	3,000,000	ڔ	1,300,733	33.3/0	٧	303,331	23.070

Budget: \$350,000



# Facilities and Safety Committee Projects Dashboard FEBRUARY 2023

MC Relocate Nursing Phase I **Estimated Completion: TBD** Budget: TBD SE Cyber Security **Estimated Completion: TBD** 



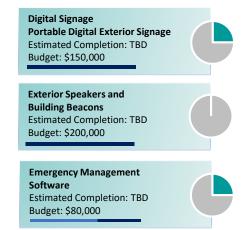
SE Data Closet

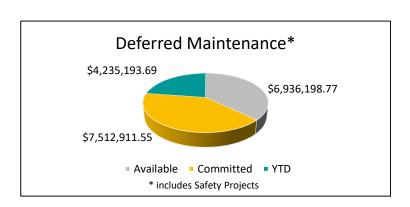
Budget: \$1,800,000

**Estimated Completion: TBD** 





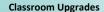




# ш $\bigcirc$ Z Z ш Z $\triangleleft$ ш $\propto$ $\alpha$ ш ш. ш







Estimated Completion: Mar 2023 Budget: \$250,000



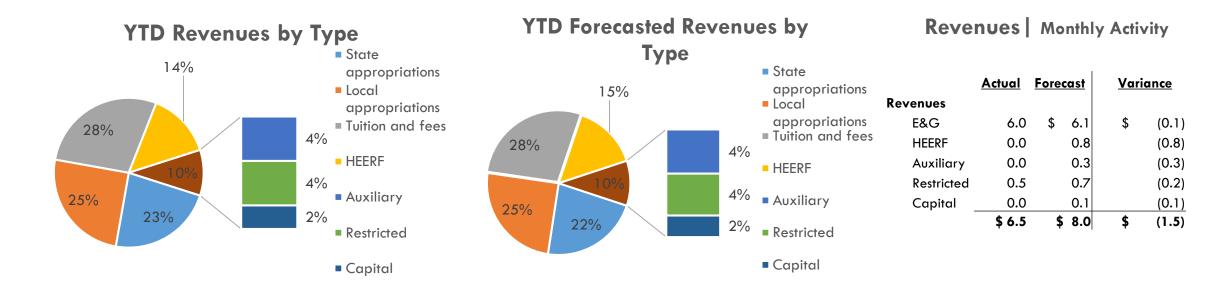
WC Sidewalks Student Success Center to Student Union **Estimated Completion: TBD** 

Budget: \$100,000

# **REVENUE DASHBOARD JANUARY 2023**

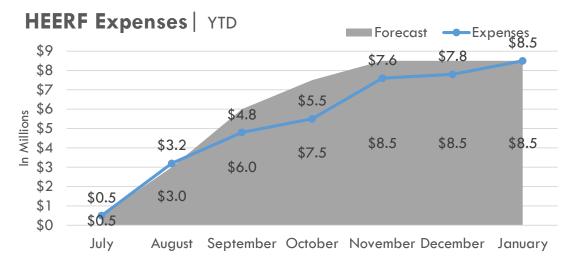


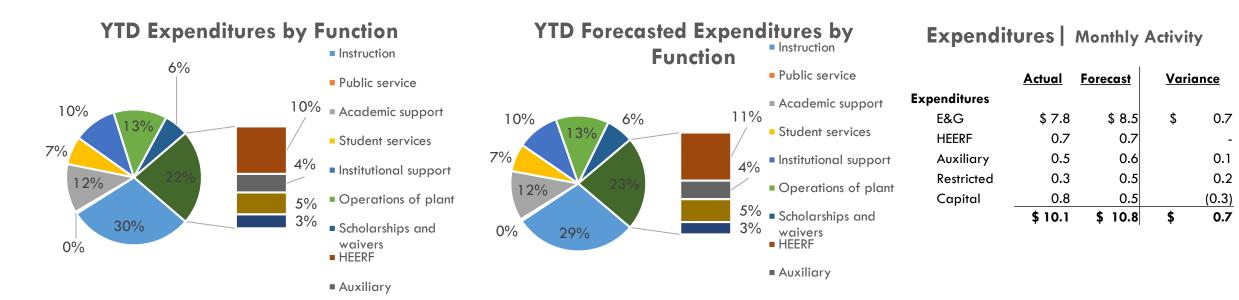




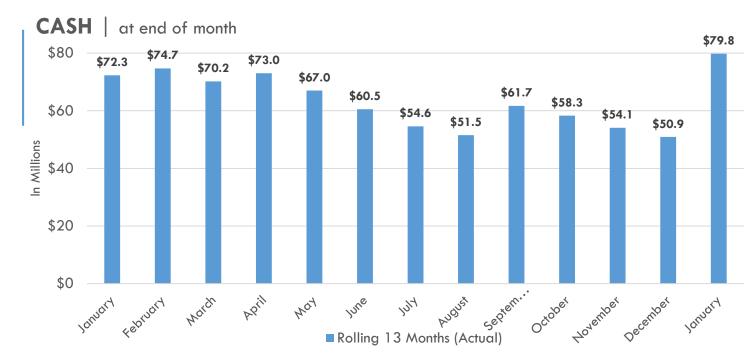
# **EXPENSE DASHBOARD JANUARY 2023**

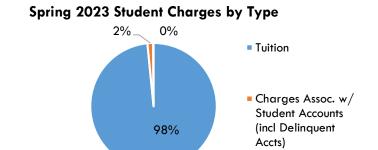


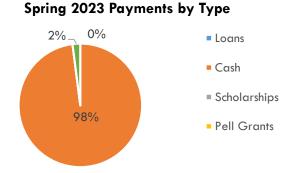




# CASH MANAGEMENT & AR DASHBOARD JANUARY 2023







#### **CASH BALANCE** E&G (290) 1,762,015 Construction (295) 1,692,671 178,284 Restricted (430) 321,499 Construction (483 & 475) COVID Funds (490) 9,881,973 Auxiliary (706) 4,478,265 Clearing (750) 1,390,217 Local 56,973,748 Payroll (789) 3,116,265 79,794,937

Cash Forecast 06/30/2023 \$67,000,000
Local Forecast 06/30/2023 \$46,000,000

# INVESTMENTS

#### **Certificates of Deposit**

	<u>Maturity</u>	Amount	Total Anticipated Interest
Regent Bar	nk 11/2023	<b>\$7,</b> 140,214	\$813,443
Iowa St Ba	nk 05/2025	\$245,000	\$19,698
Treasury Bil	ls		
US T Bills	02/2023	\$4,999,500	\$50,500

# HIGHER EDUCATION EMERGENCY RELIEF FUND — (HEERF 2 & HEERF 3)

## **Student Grants (HEERF 2)**

100% Disbursed

**Budget:** \$4,400,000

**Disbursed:** \$4,400,000

#### **Student Grants (HEERF 3)**



**Budget:** \$16,527,363

**Disbursed:** \$16,527,363

# Safety & Security (Facilities)



**Budget:** \$5,231,570

**Disbursed:** \$5,231,570

# Student Technology



**Budget:** \$290,894

**Disbursed:** \$290,894

# **Workforce Technology**



**Budget:** \$2,556,720

**Disbursed:** \$2,556,720

#### **Need - Based Student Grants**



**Budget:** \$1,675,700

**Disbursed:** \$1,675,700

# **Equipment / Software**



**Budget:** \$447,433

**Disbursed:** \$447,433

# **Financial Aid Consulting**



**Budget:** \$185,387

**Disbursed:** \$185,387

# **Student Debt Forgiveness**



**Estimated:** \$6,533,862

**Disbursed:** \$6,533,862

#### **Lost Revenue**



Estimated: \$14,969,049

**Claimed:** \$14,969,049

## **TOTAL HEERF**

Student Grants	\$	22,603,063
Safety & Security	\$	5,231,570
Student Technology	\$	290,894
Workforce Technology	\$	2,556,720
Equipment / Software	\$	447,433
Financial Aid Consulting	\$	185 <b>,</b> 387
Student Debt Forgiveness	\$	6,533,862
Lost Revenue Claims	<u>\$</u>	14,969,049
	\$	52,817,978
Disbursed in FY21	\$	4,068,421
Disbursed in FY22	\$	28,984,064
Disbursed in FY23	\$	4,796,465
Lost Revenue Claimed	\$	14,969,049
Remaining	\$	-

## HIGHER EDUCATION EMERGENCY RELIEF FUND — LOST REVENUE SPENDING

**Student Debt Forgiveness** (Spring 2020 - Spring 2021)

> 100% Collected

Estimated: \$4,182,954

**Collected:** \$4,182,954

**Student Debt Forgiveness** (Summer 2021 - Fall 2021)

> 100% Collected

Estimated: \$2,350,908

**Collected: \$2,350,908** 

**Lost Revenue** 



Estimated: \$14,969,049

Claimed: \$14,969,049

# MC + NEC Student Success Center

Disbursed

Total Project Estimate: \$6,150,000

HEERF Funding: \$2,550,000 Other Funding: \$3,600,000

**Disbursed (HEERF): \$1,954,808** 

#### **NEC Fab Lab**



Total Project Estimate: \$250,000

HEERF Funding: \$250,000

Other Funding: \$0

Disbursed (HEERF): \$212,699

#### PACE Lighting + Equipment



Total Project Estimate: \$280,000

HEERF Funding: \$280,000

Other Funding: \$0

Disbursed (HEERF): \$279,817

# Safety & Security (Facilities)



**Budget:** \$12,110,430

**Disbursed:** \$ 3,284,400

# Classroom Upgrades / **Deferred Maintenance**



\$3,310,000 Budget:

Disbursed: \$ 28,092

# Student Debt + Lost Revenue Spending Allocation

delli Bedi - Eddi Revellde a	, PC	9 /0
Student Success Centers	\$	2,550,000
Safety & Security (Facilities)	\$	12,110,430
PACE Lighting + Equipment	\$	280,000
FAB Lab Remodel	\$	250,000
Class Upgrades / Deferred Maint.	\$	3,310,000
Allocated	\$	18,110,430
Total Lost Revenue	<u>\$</u>	21,502,911
Unallocated budget	\$	3,002,481

Disbursed in FY22 2,059,843 Disbursed in FY23 3,699,973

> \$ 15,743,095 Remaining



# **TCC Students Meet with U.S. Labor Secretary**

U. S. Department of Labor Secretary Marty Walsh visited Tulsa last week and asked to meet with and be interviewed by local college journalism students. Staffers of the *TCC Connection*, along with members from the African American Student Association (AASA), met with Secretary Walsh at the Greenwood Rising History Center.



# **TCC Student Lands Dream Internship**

Kyle Shay, a TCC student and True Blue Lead, has been selected to attend the next NASA Space X launch at Kennedy Space Center in Florida. The week-long student internship is designed to help students network and get a behind the scenes look at NASA during a rocket launch. Shay is a Professional Pilot major. He shared at Vision Dinner as one of the student speakers that his dream job would be working at NASA's Jet Propulsion Laboratory in California.



# TCC to Receive Portion of Build Back Better Regional Challenge Grant

The Tulsa Community Foundation, with support from the George Kaiser Family Foundation, received a U.S. Economic Development Administration Build Back Better Regional Challenge Grant benefitting TCC and other partners. TCC will use this innovative combination of federal and private funding to increase enrollment in its engineering technology, electrical technician, and aerospace drafting certificate programs while developing and launching approved Engineering degree pathways consistent with the grant alongside OSU-Tulsa, strengthening the College Park program. We anticipate the combined funding of federal and private dollars for TCC to be roughly \$3.1 million.

# **Higher Ed Day at Oklahoma Capitol**

Students and representatives from colleges and universities from across the state gathered at the Oklahoma Capitol for Higher Education Day on Tuesday. TCC was well represented and helped share a message about the importance of the state system of higher education on Oklahoma's current and future workforce development and economic growth.



# **TCC Dual-Credit Programs Seeing Double Digit Enrollment Growth**

#### Featured by Tulsa World

Dual credit enrollment for high school students continued to expand heading into the Spring semester. TCC currently partners with more than 170 school districts around Oklahoma to offer in-person and remote dual-credit options.



# **Editorial: TCC Setting Records that Will Help Oklahoma's Workforce by Expanding College Access**

#### Featured by Tulsa World

Citing two of TCC's successes with recording-setting enrollment in the Nursing program and a double-digit jump in its high school dual-credit classes for Spring 2023, an editorial in the *Tulsa World* applauded our efforts to build Oklahoma's workforce.

# TCC Nursing Program Class Reaches Largest Enrollment; Multiyear Expansion

# Featured by Tulsa World, KTUL and KOTV

The College saw its largest number of students enrolled in the Nursing program with the start of the Spring 2023 semester. With the goal of producing more nurses for the area workforce, TCC expanded the number of admitted students to welcome nearly 125 individuals starting in January, increasing the total number of Nursing students to more than 400. The TCC Nursing program will continue to add capacity each semester leading to roughly 75 additional graduates each year by Fall 2027.



Last summer, TCC launched a summer start in the accelerated Career Mobility Track and admitted 10 students who are scheduled to graduate May 2023 from the TCC Nursing program. This means the Career Mobility Track now admits a new class every Spring, Fall and Summer semester. The Traditional Track admits a new class each Spring and Fall semester.

# **Thunder Fellows Program Welcomes First College-Level Cohort**

# Featured by Tulsa World and KRMG

The Oklahoma City Thunder has added college students to its Thunder Fellows program. Two of the five college students are from TCC, along with one student each from Langston University, Oral Roberts University, and University of Tulsa. They join the group of 26 students from Tulsa-area high schools.

# **TCC Legend Passes Away**

# Featured by KRMG, FOX23, and KTUL

In January, we learned of the passing of 100-year-old Marina Metevelis, a long-time TCC employee. One of the original TJC employees, she started with TJC in July 1970. She worked 45+ years at the College, first in the Library and later as Director of the Heritage Center at the Northeast Campus, collecting pieces of TCC's history. She retired in 2017, but even in retirement, she still maintained a presence on campus and had an office at Metro Campus well into her 90s.





# **TCC Welcomes Hundreds of High School Students to Campus**

TCC hosted more than 400 high school students in January to explore college and academic programs as part of Multicultural Day. The event provided campus tours, connected future students with information on student organizations as it celebrated different cultures and highlighted TCC's diverse community.



# TCC Among 10 U.S. Schools Chosen for Post-College Success Initiative

## Featured by Tulsa World, KOTV, FOX23, FOX25, and KTUL

TCC is one of 10 community colleges across the country chosen for the first-of-its-kind national initiative focused on post-college success. "Unlocking Opportunity: The Post-Graduation Success and Equity Network" is a six-year initiative aimed at improving post-graduation outcomes, whether it's a high-paying, high-demand job or completion of a bachelor's degree. Unlocking Opportunity has a special focus on first-generation and minority students and students from lower-income families.



# TCC Selected for Cyber Skills for All Initiative; Receives \$20K Grant

TCC has been selected as one of 14 community colleges across the nation to participate in the Cyber Skills for All initiative, made possible by a partnership between the American Association of Community Colleges (AACC) and Microsoft. In addition to receiving a grant of \$20,000, TCC will be part of a community of practice consisting of community college workforce and economic development executives across the nation aimed at skilling people for participation in the digital economy.